

November 2022



Southeast Florida Regional Climate Change Compact

# REGIONAL CLIMATE ACTION PLAN 3.0

## **TABLE OF CONTENTS**

03	Acknowledgments
09	About the RCAP 3.0
12	Goals of the Regional Climate Action Plan
13	Agriculture
21	Energy
28	Equity
37	Informed and Engaged Communities
43	Natural Systems
57	Public Health
64	Public Policy Advocacy
70	Regional Economic Resilience
77	Risk Reduction and Emergency Management
88	Sustainable Communities and Transportation
110	Water
122	Glossary of Terms
128	List of Acronyms



## **ACKNOWLEDGMENTS**

## **Chapter Leads and Compact Staff**





Miami-Dade County

**Jason Liechty** 

**Broward County** 

Patricia Gomez, Ph.D. Megan Houston Miami-Dade County Palm Beach County **Public Health** Karina Castillo Miami-Dade County Miami-Dade County **Regional Economic Risk Reduction and Emergency Management** Jennifer Jurado, Ph.D. **Amy Knowles** City of Miami Beach **Broward County** Water **Compact Staff** Jayantha Obeysekera, Ph.D. **Lauren Evans** Consultant Florida International University

**Equity** 

Russell Paez

Communities

Institute for Sustainable



## **Sector Subject Matter Experts**



Jemima Yakah Amoah, Ph.D.

University of Ghana/ Fulbright S-I-R Florida Memorial University

Young Gu Her, Ph.D.

University of Florida

Oscar Londoño

WeCount!

Kim Brown

Miami-Dade County

Charles LaPradd

Miami-Dade County

Ronald Rice, Ph.D.

University of Florida/Institute of Food and Agricultural Sciences

Kelley Smith Burk

Florida Department of Agriculture and Consumer Services

David Letson, Ph.D.

University of Miami

**Antonio Tovar** 

National Family Farm Coalition



Esber Andiroglu, Ph.D.

University of Miami

Natasha Campbell

Historically Black Colleges and Universities Community Development Action Coalition

Barbara Martinez-Guerrero

Dream in Green

**Carlton Kirby** 

**Broward County** 

**Eugene Montoya** 

Wells Fargo

**Christopher Sanchez** 

Miami-Dade County

Arlene Zavocki Stewart

Florida Energy Code Circuit Rider

Doreen Zaback, Ph.D.

**Broward County** 

Yoca Arditi-Rocha

**CLEO** Institute

**George Cavros** 

Southern Alliance for Clean Energy (SACE)

Kimberly Henderson

Neighborhood Housing Services of South Florida

Jonathan Klopp

City of Miami

Ben Moore

RS&H

Arif Sarwat, Ph.D.

Florida International University

Laura Tellez

Solar United Neighbors of Florida (SUNFL)

Pete Quintela

Miami-Dade County

**Heaven Campbell** 

Solar United Neighbors of Florida (SUNFL)

**Paul Farren** 

The Energy Store

**Colleen Kettles** 

Florida Solar Energy Center

Alisha Lopez

South Florida Regional Planning Council

Natalie Diaz Rodriguez


Palm Beach County

Jennifer Schaffer

Florida Power & Light

Susannah Troner

Miami-Dade County



Alyssia Berthoumieux

City of Miami Beach

Jan Booher

Unitarian Universalist Justice Florida Action Network

Meenakshi Chabba Jerath, Ph.D. candidate

Florida International University

Sue Gallagher

Children's Services Council of Broward County

Jonathan Klopp

City of Miami

Jennifer Posner

University of Miami

Chelsea Albucher

Consultant

Lois Bush

Florida Department of Transportation, District Four

Alissa Farina

City of Miami

Jill Horwitz

Seminole Tribe of Florida

**Caroline Lewis** 

**CLEO Institute** 

Dr. Catherine Toms

Health Care Without Harm

Kilan Ashad-Bishop, Ph.D.

University of Miami

Karina Castillo

Miami-Dade County

Tammy Fields

Palm Beach County

Samantha Jacob

Miami-Dade County

Jason Liechty

**Broward County** 



## **Informed and Engaged Communities**

Alicia Betancourt

University of Florida IFAS

Rosalind Donald, Ph.D.

American University

**Nichole Hefty** 

Miami-Dade County

Robert Hobbins

Georgia State University

**Jason Liechty** 

**Broward County** 

Jan Booher

Unitarian Universalist Justice Florida Action Network

**Alana Edwards** 

FAU Center for

**Environmental Studies** 

Anne Henderson

Florida Atlantic University Pine Jog Environmental Education Center

**Christian Kamrath** 

Miami-Dade County

Bryan H. Nichols, Ph.D.

Florida Atlantic University

Katie Carpenter

Resilient Enterprise Solutions

Alissa Farina

City of Miami

Melissa Hew

Arcadis

Brenda Krebs, Ph.D.

Miami-Dade County

Jennifer Posner

University of Miami



## **Natural Systems**

Aaron Adams, Ph.D.
Bonefish Tarpon Trust

Rod Braun

Conservation International

Karina Castillo

Miami-Dade County



Meenakshi Chabba Jerath, Ph.D. candidate

Florida International University

Patricia Gomez, Ph.D.

Miami-Dade County

Sandra St. Hilaire

Miami-Dade County

**Christian Kamrath** 

Miami-Dade County

Rajendra Paudel, Ph.D.

Department of Interior

Julia Roblyer

**Gannett Fleming** 

Fred Sklar, Ph.D.

South Florida Water Management District

Pamela Sweeney

Miami-Dade County

Tiffany Troxler, Ph.D.

Florida International University

Steve Davis, Ph.D.

**Everglades Foundation** 

**Craig Grossenbacher** 

Miami-Dade County

Jill Horwitz

Seminole Tribe of Florida

Brenda Krebs, Ph.D.

Miami-Dade County

Gina Ralph, Ph.D.

U.S. Army Corps of Engineers

David R. Rosa

McFarland-Johnson, Inc.

Lisa Spadafina

Miami-Dade County

Michel Therrien

**Broward County** 

Eva Velez

U.S. Army Corps of Engineers

Gene Duncan

Miccosukee Tribe of Indians of Florida

**Nichole Hefty** 

Miami-Dade County

Jennifer Jurado, Ph.D.

**Broward County** 

Stephanie Molloy, Ph.D.

**Broward County** 

Janet Bowman

The Nature Conservancy

Rachel Silverstein, Ph.D.

Miami Waterkeeper

Erik Stabenau, Ph.D.

National Park Service

**Linda Briggs Thompson** 

**Broward County** 



## **Public Health**

## **Tammy Fields**

Palm Beach County

Robert Hevia

City of Miami

Chris Uejio, Ph.D.

Florida State University

Dr. Maribeth Gidley

University of Miami/CIMAS
National Oceanic and Atmospheric

Administration/AOML

Michelle Mejia

West Kendall Baptist Hospital

Mark Moore

City of Miami

Jane Gilbert

Miami-Dade County

Dr. Catherine Toms

Health Care Without Harm



## **Public Policy Advocacy**

#### Janet Bowman

The Nature Conservancy

### **Heaven Campbell**

Solar United Neighbors of Florida (SUNFL)

### **George Cavros**

Southern Alliance for Clean Energy (SACE)



**Ed Chase** 

Palm Beach County

Samantha Jacob

Miami-Dade County

Lisa Tennyson

Monroe County

**Erin Deady** 

Erin L. Deady P.A.

**James Murley** 

Miami-Dade County

**Richard Grosso** 

Richard Gross P.A.

**Cody Rogers** 

**CLEO** Institute



## **Regional Economic Resilience**

Mary Lou Bedford

Central Palm Beach County Chamber of Commerce

Isabel Cosio Carballo

South Florida Regional Planning Council

Jaap Donath, Ph.D.

Miami-Dade County Beacon Council

**Rob Kornahrens** 

**Broward Workshop** 

Joel Serface

Infiniblaze

Alec Bogdanoff, Ph.D.

Brizaga

Alan Cohen

**Broward County** 

Ben Durgan

Economic Council of the Palm Beach County

Dan Lindblade

Greater Fort Lauderdale Chamber of Commerce

Galen Treuer, Ph.D.

Miami-Dade County

**Donald Burgess** 

Chamber of Commerce of the Palm Beaches

**Rick Derrer** 

**Broward Workshop** 

Sherry Howard

Palm Beach County

James Murley

Miami-Dade County



## **Risk Reduction and Emergency Management**

#### **Anthony Abbate**

Florida Atlantic University

Marina Blanco-Pape

Miami-Dade County

**Carl Fowler** 

**Broward County** 

Shari Lipner

City of Miami Beach

Alberto Pisani

Miami-Dade County

Claudia Baker

Florida Division of Emergency Management

Keren Bolter, Ph.D.

Deltares

Steve Fritts

eTransformation.net

Robert Molleda

National Weather Service

Jennifer Posner

University of Miami

Juanita Ballesteros

City of Miami Beach

**Rod Braun** 

Conservation International

Robert Hevia

City of Miami

Grant Musser

City of Miami

**Robin Yang** 

Miami-Dade County





## **Sustainable Communities and Transportation**

Sara Ayers-Rigsby

Florida Atlantic University/Florida Public Archaeology Network

Lois Bush

Florida Department of Transportation, District Four

**Chris Hudtwalcker** 

PortMiami

Alissa Peñaloza

PortMiami

Ryan Shedd

City of Miami

**Cassandra Bhat** 

**ICF** 

Levi Stewart Figueroa

Broward Metropolitan Planning Organization

Alisha Lopez

South Florida Regional Planning Council

**Garrett Rowe** 

Miami-Dade County

**Mark Woerner** 

Miami-Dade County (Retired)

Adrienne Burke

Miami-Dade County

**Richard Grosso** 

Richard Grosso P.A.

Louis Merlin, Ph.D.

Florida Atlantic University

Vinod Sandanasamy

Miami-Dade County



## Water

Susan Bodmann

**Broward County** 

**Debbie Griner** 

Miami-Dade County

Jennifer Jurado, Ph.D.

**Broward County** 

Mario Loaiza

Jacobs Engineering

Ceyda Polatel, Ph.D.

U.S. Army Corps of Engineers

Christopher Van Vliet

City of Hallandale Beach

**Albert Carbon** 

City of Oakland Park

**Kevin Hart** 

South Broward Drainage District

Peter Kwiatkowski

South Florida Water Management District

Carolina Maran, Ph.D.

South Florida Water Management District

**Tommy Strowd** 

Lake Worth Drainage District

**Walter Wilcox** 

South Florida Water Management District **Patrick Davis** 

Hazen and Sawyer

Young Gu Her, Ph.D.

University of Florida

Max Litt

Independent Advisor

Akintunde Owosina

South Florida Water Management District

Michael Sukop, Ph.D.

Florida International University

## **ABOUT THE RCAP 3.0**

Instituted in 2010, the Southeast Florida Regional Climate Change Compact (the Compact) established Southeast Florida as one of the nation's earliest leaders to conceive of and formalize a collaborative regional approach to address climate change. In 2012, the Compact codified its vision in its first Regional Climate Action Plan (RCAP). More than a decade later, in its most recent update, the RCAP continues to serve as a comprehensive, ambitious and timely playbook. Undoubtedly, climate change poses an immense threat to the region. But addressing climate change holds enormous promise to transform Southeast Florida into a more resilient, equitable and thriving home for all. The RCAP supports collective efforts to seize this opportunity through recommended actions and interdependent strategies. It is a voluntary framework designed to align, guide and support the acceleration of local and regional climate action in Southeast Florida toward a shared vision of a low-carbon, healthy, prosperous, more equitable and more resilient region.

The need for a regional approach is clear. Climate change impacts and the solutions required to address them extend beyond the jurisdictional boundaries of any one governing body or organization. The massive transformation necessary requires scaled, system-level solutions — involving transportation, energy, water, economic, social and natural systems. The pace at which climate action must be accelerated demands synergistic approaches that maximize efficiency and effectiveness. While the climate change challenges the region faces have not decreased in the decade since the first RCAP, there has also been exponential growth in the opportunities, ingenuity and diversity of organizations and individuals involved in advancing solutions. This pivotal moment requires the commitment, diligence and ambition of us *all*.

Recognizing that action by individual stakeholders is critical but insufficient to meet collective challenges, the RCAP calls on all entities and leaders across the region to take part in developing and implementing the plan — including those in the public and private sectors, as well as civil society. In this spirit, the RCAP 3.0 was developed with the guidance of more than 150 subject matter experts as well as with the input of community members and stakeholders. Ultimately, the success of this plan — and the region — depends on the ability to catalyze broad and enduring engagement among the myriad of stakeholders who will translate these recommendations into urgent and steady action.

This document outlines goals, recommendations and supporting strategies across 11 focal areas to advance the objectives of achieving net-zero greenhouse gas emissions by 2050 compared to a 2005 baseline, and of strengthening the adaptive capacity and

climate resilience of the region's communities, institutions and economy. The RCAP serves Broward, Miami-Dade, Monroe and Palm Beach counties, inclusive of 109 municipal governments, the Seminole Tribe of Florida and the Miccosukee Tribe of Indians of Florida, encompassing a total regional population of more than 6.2 million people.

The Compact aspires for this document to serve as a springboard to expedite and harmonize regional action, while at the same time respecting that climate action must reflect local conditions, priorities and needs. As an iterative, living document, the RCAP will continue to be refined, evolving over time with five-year updates that amplify its ambition while connecting and engaging an even wider network of partners critical to this journey.

Thank you for joining us!

## **RCAP** implementers

As a regional plan, the RCAP calls on the entire cadre of entities and leaders across Southeast Florida to take part in its implementation. Entities principally responsible for advancing RCAP strategies are identified as "implementers". State and federal agencies critical to these efforts are referred to as "partners".

### **Business/Private Sector**

- Agriculture Industry
- Community Development Financial Institutions
- Economic Development Organizations
- Financial Institutions
- · Health Care Sector
- Insurance Industry
- · Marine-dependent Industries
- · Private Employers
- · Private Sector
- Professional/Trade Associations
- Workforce Development Organizations

### **Civil Society**

- Advocacy Organizations
- · Art and Cultural Organizations
- Community-based Organizations
- Community Leaders
- Consultants/Contractors
- Faith-based Organizations
- · Historic Preservation Entities
- Libraries
- Neighborhood Associations
- · News Media
- Non-profit Organizations
- Organized Sports Leagues
- · Philanthropic Community
- Private Property Owners

## **Educational Institutions/Accreditation**

- Academic Institutions
- Extension Offices
- · Medical Certifying and Accrediting Boards
- School Districts

### **Government/Agencies**

- Counties
- Drainage and Water Control Districts
- Local Governments
- Regional Agencies
- Regional Transportation Agencies
- · Soil and Water Conservation Districts
- South Florida Water Management District
- Tribal Governments

## **Quasi-Government/Agencies**

- Community Action Agencies
- Housing Agencies
- · Regional Planning Councils
- · Southeast Florida Clean Cities Coalition
- Southeast Florida Regional Climate Change Compact

#### **Utilities**

- Electric Utilities
- · Water Utilities



# GOALS OF THE REGIONAL CLIMATE ACTION PLAN

### **Agriculture**



Ensure the continued viability, sustainability and equity of agriculture in Southeast Florida in the face of climate change.

### Energy



Increase regional energy resilience through a just and equitable transition from non-renewable to renewable energy sources and accelerate progress towards net zero greenhouse gas emissions.

### **Equity**



## **Informed and Engaged Communities**



Guide and support Compact stakeholders in understanding, developing and implementing equitable processes and equitable solutions when reducing greenhouse gas emissions and adapting to climate change. To ensure that all can participate and prosper, approaches shall consider systemic socioeconomic and racial inequities and other local factors that have led to discrimination and adversity.

Expand the breadth and diversity of organizations and individuals engaged in equitable, collective action on climate change by sharing resources and knowledge that support informed communities, and investing in sustained partnerships and community engagement that build the trust, capacity and power to co-create solutions and

### **Natural System**



### **Public Health**

shape decision making.



Protect, restore and properly manage natural systems and the services they provide to society and Southeast Florida while enhancing their resilience and improving their capacity to support climate adaptation and carbon sequestration. Advance awareness of, and build collaboration and capacity to address climate-related public health impacts and implement solutions that improve community health outcomes.

### **Public Policy Advocacy**



Guide and influence all levels of government to address the climate crisis through relevant policies, programs and legislation.

### **Regional Economic Resiliency**



Strengthen regional economic resilience, integrity and opportunity through the involvement of elected and business leadership, and the advancement of public and private investments that mitigate climate risks and foster innovative solutions.

### **Risk Reduction and Emergency Management**



Prepare Southeast Florida for climate shocks and stressors by coordinating interdisciplinary risk-reduction planning and action with emergency management planning.

#### **Sustainable Communities and Transportation**



Adapt to the impacts of climate change and reduce greenhouse gas emissions by reshaping where and how to build and move from place to place.

### Water



Identify, develop and implement integrated water management strategies and infrastructure improvements concurrently with existing and enhanced water conservation and alternative water supply source efforts to mitigate the adverse effects of climate change, including sea level rise on water resources systems and operations.



## **AGRICULTURE**

GOAL: Ensure the continued viability, sustainability and equity of agriculture in Southeast Florida in the face of climate change.

Agriculture is consistently one of the three strongest sectors of Florida's economy and serves as a stabilizing contributor to gross state product during cyclical downturns in the other major economic sectors. In 2018, Florida's crop, livestock, forestry and fishery production generated \$10.2 billion in sales revenue. Southeast Florida's subtropical and tropical climates create a unique set of growing conditions that allow for the production of 200 to 300 different crops, including temperate crops in the winter, and tropical and subtropical crops year-round. Florida is first in the United States in the value of cucumbers, grapefruit, squash, sugarcane, tomatoes, radishes, guavas, mangoes, passionfruit, watermelon and kumquats. The region contributes to the nation's food security by supplying the entire East Coast with winter produce. It is vital to preserve regional agricultural lands while adapting practices for a changing future.

The agriculture sector is a source of greenhouse gas (GHG) emissions. As such, agriculture contributes to climate change, but the sector is also at risk from the impacts of increasing climate variability and change. Climate change presents a number of challenges to the Southeast Florida agricultural sector ranging from increased pests and diseases, frequent and increasingly intense natural disasters and the threat of extreme heat to farm workers. Changes in prevailing rainfall patterns and increasing average temperatures may also adversely affect crop productivity. Policies and best management practices that encourage sustainable production and improve water efficiency and reliability can simultaneously bolster the resilience and adaptive capacity of the sector, while also decreasing the carbon intensity of production.

There is a significant opportunity for the industry to also play an integral role in carbon sequestration through "carbon farming" and regenerative practices. Managing and protecting agricultural land and following best practices may also confer other benefits such as reducing the urban heat island effect, providing wildlife habitat, reducing reliance on imported products, ensuring environmental justice for frontline communities, preserving local jobs and guarding across urban sprawl. Urban agriculture plays an important role in improving food security, particularly for those living in areas of food maldistribution — geographic areas where residents have few to no convenient options for securing affordable and healthy foods, especially fresh fruits and vegetables. Urban gardens encourage social cohesion by providing places for neighbors to come together, build community bonds and connect people with each other, nature and the source of their food.

Recommendation

## Assess agriculture's climate risk and contribution to climate change

## AG-1

Assess the regional agricultural sector's climate vulnerability and relative contribution to regional emissions, expand research and outreach to address risks, and advance practices to increase resilience and reduce emissions of agriculture in the region.

STRATEGIES

AG-1.1 Conduct research to ascertain the relative contribution of the agricultural industry to regional emissions and assess the vulnerability of the sector to current and future climate change impacts.



IMPLEMENTERS:

Academic Institutions



STATE/FEDERAL PARTNERS:

**FDACS** 

AG-1.2 Review and assess current Florida agricultural best management practices (BMPs) as they relate to the management of current and projected climate conditions and strategies for GHG mitigation relevant to the region. Recommend updates as needed and integrate climate-smart management practices into BMPs.



IMPLEMENTERS:

Academic Institutions



STATE/FEDERAL PARTNERS: FDACS

**AG-1.3** Facilitate sharing of climate-related agriculture research with local farmers and the agriculture industry.



IMPLEMENTERS:

Academic Institutions, Extension Offices

AG-1.4 Advocate for increased funding to cost-share programs that assist farmers in implementing climate-smart best management practices.



IMPLEMENTERS:

Local Governments, Agriculture Industry



STATE/FEDERAL PARTNERS:

FDACS, USDA

AG-1.5 Advance research related to the impact of climate change agriculture adaptation in Southeast Florida, such as but not limited to, monitoring systems, best management practices, climate-smart crops, management systems for agriculture and ecosystem services.



IMPLEMENTERS:

Agriculture Industry, Professional/Trade Associations, Academic Institutions



STATE/FEDERAL PARTNERS:

USDA

AG-1.6 Develop processes with agricultural extension services for regularly identifying the most pressing climate-related data and research needs for the agriculture industry in Southeast Florida with representatives of different agricultural sectors.



IMPLEMENTERS:

Extension Offices, Agriculture Industry



## AG-2

## Strengthen agriculture's economic viability and resilience

Promote policies and programs to strengthen the economic viability and resilience of the regional agriculture industry in the face of increasing climate change impacts and other pressures for the conversion of agricultural lands.

#### STRATEGIES

AG-2.1 Advocate for policies that enhance the resilience of the agriculture industry to climate change impacts, including increased drought, increased heat, flooding, sea level rise, groundwater salinization, non-native species invasion and changing rainfall conditions.



#### IMPLEMENTERS:

Local Governments, Non-Profit Organizations, SFWMD, Water Utilities, Advocacy Organizations

AG-2.2 Coordinate state advocacy related to advancing resilient agriculture among county and local government officials.



### IMPLEMENTERS:

Counties, Advocacy Organizations

AG-2.3 Implement local land use, zoning, water management and other policies that help the agriculture sector operate effectively and manage climate impacts.



#### IMPLEMENTERS:

Local Governments, SFWMD



STATE/FEDERAL PARTNERS:

FDACS, USACE

AG-2.4 Assess and advocate for potential federal designation avenues that would aid the management of Southeast Florida agricultural lands, such as the Department of Agriculture's Regional Conservation Partnership Program or the Department of Homeland Security's Critical Infrastructure Sectors.



## IMPLEMENTERS:

Local Governments, Agriculture Industry, Professional/Trade Associations

AG-2.5 Maintain or expand current state and county

Purchase of Development Rights (PDR) program

funding, also known as Purchase of Agricultural

Conservation Easements, as a strategy to protect
agricultural lands. Funding mechanisms include
municipal bonds, state funds and federal matching
funds through the Agricultural Easement Program.

Current Florida PDR programs include:



#### IMPLEMENTERS:

**Local Governments** 



STATE/FEDERAL PARTNERS: FDACS

- Rural and Family Lands Program (Florida Department of Agriculture and Consumer Services)
- Purchase of Development Rights Program (Miami-Dade County)
- Agricultural Reserve (Palm Beach County)

## Advance best management practices

## AG-3

Advance best management practices and technological solutions to support sustainable, resilient and low-emissions agriculture.

## STRATEGIES

AG-3.1 Invest in internet connectivity to allow the successful implementation of precision agriculture.





STATE/FEDERAL PARTNERS: **USDA** 

AG-3.2 Create education and incentive programs to encourage sustainable food production techniques that preserve soil and water quality, promote water conservation and efficiency and preserve biodiversity.



O IMPLEMENTERS: Academic Institutions



STATE/FEDERAL PARTNERS: FDACS, USDA

AG-3.3 Advocate for incentives and programs to diversify agriculture systems and support the implementation of rotational agriculture, when feasible. Promote the use of integrated pest management to minimize the use of pesticides and herbicides. Minimize the use of monoculture and promote the use of allelopathy. Help connect USDA Natural Resource Conservation Service and FDACS programs, such as Conservation Innovation grant, with stakeholders.



OP IMPLEMENTERS:

Local Governments. Professional/Trade Associations



STATE/FEDERAL PARTNERS: FDACS, USDA

## Meet water needs

## AG-4

Continue to meet the water needs of agriculture.

STRATEGIES

AG-4.1 Review local water management goals against relevant FDACS resources and plans, and consider alignment to prioritize long-term sustainability, equity and the minimization of environmental pollution.



IMPLEMENTERS:

SFWMD, Drainage and Water Control Districts



STATE/FEDERAL PARTNERS:

**FDACS** 

AG-4.2 Consider Southeast Florida's agricultural needs when updating current water management infrastructure in order to maintain high-quality agricultural water supply at a reasonable cost and meet Southeast Florida's irrigation and crop freeze protection needs.



AG-4.3 Invest in mutually beneficial data and shared water infrastructure, such as seepage barriers, forward pumps on salinity control structures and water-use census data.





AG-4.4 Implement, advocate for and provide guidance regarding best practices related to efficient irrigation management to conserve water and reduce energy consumption on farms including, but not limited to, drip irrigation, irrigation scheduling, drought tolerant crops/xeriscape landscaping, rotational grazing and other strategies.





Recommendation

## Reduce agriculture's greenhouse gas emissions

## AG-5

Reduce greenhouse gas emissions associated with agriculture.

### STRATEGIES

AG-5.1 Decrease GHG emissions associated with agriculture through energy and water efficiency improvements and the expanded use of <u>renewable energy</u> to power agricultural operations and transportation, including but not limited to onsite solar and, where appropriate, <u>agrivoltaics</u>.



AG-5.2 Encourage and incentivize the use of best practices for land and soil management for carbon sequestration and expand research and measurement of existing and future benefits.

Academic Institutions,
Local Governments

STATE/FEDERAL PARTNERS: FDACS

AG-5.3 Disseminate and incorporate best management practices for livestock production systems that minimize GHGs and increase resilience to the impacts of climate change.



STATE/FEDERAL PARTNERS: FDACS

## AG-6

## Promote locally produced foods and goods

Promote locally produced foods and goods to reduce food distribution impacts and promote local economic benefits.

STRATEGIES

#### AG-6.1 Develop and disseminate communication campaigns about the value of locally produced food, including:

- Fresh From Florida (Florida Department of Agriculture and Consumer Services)
- Redland Raised (Miami-Dade County)
- Sustainable Floridians training program (Palm Beach County)





AG-6.2 Support farmers markets and other local distribution channels through reducing regulatory and permitting barriers and encouraging restaurants and food stores to offer locally grown food.



Local Governments, Economic Development Organizations, Agriculture Industry, Non-Profit Organizations, Community-Based Organizations



## Increase urban agriculture

Increase urban agriculture, gardening and other backyard agricultural practices.

STRATEGIES

Identify and reduce zoning obstacles for urban agricultural AG-7.1 practices, such as vertical and rooftop farming, growing and selling produce and keeping chickens and/or beehives. Steps to reduce obstacles include:



Local Governments

- Amending zoning codes to allow for specific agricultural animals in residential districts
- Establishing a pilot permit program to incrementally increase the number of agricultural animals
- Explicitly excluding agricultural activities in nuisance laws and aesthetic regulations

AG-7.2 Establish local networks of urban agriculture practitioners to share resources, knowledge and best practices.



## Increase prevention and response to invasive pests/pathogens

## AG-8

Increase resources for the study and implementation of invasive, non-native pest and pathogen prevention, early detection and rapid response.

#### STRATEGIES

AG-8.1 Identify current invasive and non-native pests and pathogens threatening the agriculture sector and review the projected risk exacerbated by climate change.



IMPLEMENTERS:

Academic Institutions, **Local Governments** 



STATE / FEDERAL PARTNERS:

FDACS, FWC

AG-8.2 Prioritize the detection and response required based upon the projected risk and develop public-private research plans with farmers, academic institutions and local governments.



IMPLEMENTERS:

Academic Institutions, Local Governments



STATE / FEDERAL PARTNERS:

**FDACS** 

AG-8.3 Track and collectively seek state and federal funding opportunities for research of non-native pest and pathogen prevention, based on the documented risk to the local agricultural economy.



IMPLEMENTERS:

Agriculture Industry, Academic Institutions, **Local Governments** 

## **Expand integration of native pollinators**

Expand the integration of native pollinators to bolster the resilience of agriculture.

STRATEGIES

AG-9.1 Advance research regarding pollinator health and the impacts of climate change on pollinators.



OP IMPLEMENTERS:

Extension Offices, Academic Institutions



STATE/FEDERAL PARTNERS: **FDACS** 

AG-9.2 Expand the inclusion of native pollinators in gardens and private, local and state-wide landscaped lands. Encourage intercropping of pollinator plants on or nearby agricultural lands. Include apiaries in community gardens.



AG-9.3 Expand leasing of government-owned and -managed natural areas to beekeepers.

IMPLEMENTERS: Local Governments

## Address heat risks to farm workers

Assess and address public health risks of more frequent and intense high-heat days to farm workers.

## STRATEGIES

AG-10.1 Work with the agricultural industry and public health professionals to identify and quantify risks of increasing heat to farm workers.



OP IMPLEMENTERS:

Academic Institutions

STATE/FEDERAL PARTNERS:

FDOH

AG-10.2 Develop and promote heat-stress minimization best practices for farm workers.



IMPLEMENTERS:

Extension Offices, Community-Based Organizations



STATE/FEDERAL PARTNERS:

FDOH

AG-10.3 Expand and fund education on heat illness for agricultural managers and workers, ensuring educational materials are produced in the native languages of farm workers.



IMPLEMENTERS:

Extension Offices, Academic Institutions, Non-Profit Organizations, Community-Based Organizations



STATE/FEDERAL PARTNERS:

**FDACS** 

AG-10.4 Advocate for the adoption of farm labor safety policies that address heat-related dangers.



IMPLEMENTERS:

Local Governments, Community-Based Organizations, Non-Profit Organizations, **Advocacy Organizations** 



STATE / FEDERAL PARTNERS:

**FDACS** 

## **ENERGY**

GOAL: Increase regional energy resilience through a just and equitable transition from non-renewable to renewable energy sources and accelerate progress towards net zero greenhouse gas emissions.

1 International Panel on Climate Change (IPCC), AR6 Synthesis Report: Climate Change 2022

2 https://www.un.org/en/ climatechange/net-zerocoalition There is scientific consensus¹ that limiting global warming to 1.5 degrees Celsius above pre-industrial levels, the science-based target established by the Intergovernmental Panel on Climate Change (IPCC), is critical to human health, safety, food security, water supply, ecosystem health and the ability to manage impacts from climate change. Like many local and state governments across the United States, Southeast Florida governments seek to provide leadership in urgently addressing the root causes of global climate change by reducing energy-related greenhouse gas (GHG) emissions and reaching carbon neutrality. Net zero GHG emissions is defined by the United Nations s cutting GHG emissions to as close to zero as possible, with any remaining emissions re-absorbed from the atmosphere by oceans and forests² by 2050. Meeting the Paris Agreement's climate targets will also require carbon removal through <a href="mailto:nature-based solutions">nature-based solutions</a>, technology and other carbon sinks, according to recent reports from the UN's Intergovernmental Panel on Climate Change (IPCC).

According to the Energy Information Administration, Florida was the third largest emitter by state in 2019, producing 231 million metric tons of carbon dioxide, which is equivalent to powering 29 million households for one year. In terms of global contribution, the state emits more carbon emissions than many countries, including Bangladesh, Peru and Bolivia. The Southeast Florida region represents roughly a third of the state's economy and thus plays a critical role in ambitious and aggressive action to reduce carbon pollution. The vast majority of the energy consumed in Southeast Florida is used to fuel vehicles and generate electricity for buildings. The path forward requires utilities, local governments and the private sector to set bold targets and undertake dramatic action to improve efficiency, reduce demand and rapidly transition to zero-carbon energy generation, while reshaping our communities and transportation systems. A just transition to a low-carbon economy will pay dividends to the Southeast Florida region through increased resilience, long-term savings and economic opportunities presented by a new green economy.

Recommendation

## Reach net zero emissions by 2050

## EN-1

Reduce GHG emissions by 50% by 2030 and reach net zero carbon emissions by 2050, or sooner.

#### STRATEGIES

EN-1.1 Develop local GHG emissions reduction targets through climate action plans that limit warming to 1.5 degrees Celsius and achieve <u>net zero</u> (as defined by the United Nations) by 2050 or sooner, aligned with regional priorities.



IMPLEMENTERS:

Academic Institutions,
Local Governments,
Electric Utilities,
Water Utilities,
School Districts,
Private Sector,
Regional Planning Councils,
Southeast Florida Clean
Cities Coalition

**EN-1.2** Support and advocate for strategies to meet net zero electricity generation by 2050, consistent with utility commitments.



IMPLEMENTERS:

Electric Utilities, Local Governments, Private Sector, Advocacy Organizations, Non-Profit Organizations, Community-Based Organizations

Recommendation

## Advance energy efficiency and conservation

## EN-2

Advance energy efficiency and conservation through technological solutions, behavioral strategies and policies in order to reduce GHG emissions as referenced in EN-1.

STRATEGIES

EN-2.1 Create incentives for above code building performance standards that align with GHG emissions reduction targets referenced in EN-1.



IMPLEMENTERS:

Local Governments, Private Sector

**EN-2.2** Implement mandatory green building ordinances compliant with Florida laws.



IMPLEMENTERS:

**Local Governments** 

**EN-2.3** Develop policies to regularly audit, benchmark, and/ or retro-commission large, existing government and private buildings and explore building performance standards.



IMPLEMENTERS:

Local Governments, Private Sector, Non-Profit Organizations, Community-Based Organizations

**EN-2.4** Develop an incentive for increasing the energy efficiency of the properties during 30- and/or 40-year building recertifications.



IMPLEMENTERS:

**Local Governments** 

**EN-2.5** Advance energy efficiency financing strategies through changes to local ordinances, the development of incentives and education and outreach.



IMPLEMENTERS:

Non-Profit Organizations, Community-Based Organizations, Local Governments, Community Development Financial Institutions

EN-2.6 Partner with local government and other stakeholders to assess the efficiency of the Florida Energy Code and define the responsibilities of each trade to improve compliance and enforcement, as well as any key synergies or alignment potential with the Florida Building Code.



IMPLEMENTERS:

Local Governments,
Private Sector,
Non-Profit Organizations,
Community-Based Organizations,
Economic Development
Organizations,
Professional/Trade Associations



STATE/FEDERAL PARTNERS:

Florida Building Commission

EN-2.7 Support and advocate for the Florida Public Service Commission (PSC) for increased energy savings through utility-sponsored energy efficiency programs, such as but not limited to the Florida Energy Efficiency and Conservation Act, and develop competitive and affordable rates for energy efficiency retrofits and energy conservation measures.



IMPLEMENTERS:

Non-Profit Organizations, Community-Based Organizations, Local Governments



STATE/FEDERAL PARTNERS:

**PSC** 

**EN-2.8** Advocate for the Florida Building Commission to make changes to promote efficiency, <u>renewable energy</u> and electrification, and direct a portion of the commission's research dollars to energy and water efficiency.



IMPLEMENTERS:

Non-Profit Organizations, Community-Based Organizations, Local Governments, Advocacy Organizations



STATE/FEDERAL PARTNERS:

Florida Building Commission



## EN-3

## Increase accessibility to energy efficiency solutions

Increase accessibility to energy efficiency solutions prioritizing limited-income, energy-burdened households and <u>frontline communities</u>.

#### STRATEGIES

**EN-3.1** Promote and create local incentive, financing or loan programs for energy efficiency technologies or building retrofits.



#### IMPLEMENTERS:

Local Governments,
Financial Institutions,
Community Development
Financial Institutions,
Electric Utilities,
Private Sector

**EN-3.2** Prioritize existing and create new energy efficiency programs for <u>low-to-moderate income (LMI)</u> households that reduce the burden of upfront costs and target the reduction of high <u>energy burden</u>.



#### IMPLEMENTERS:

Local Governments, Electric Utilities, Financial Institutions, Non-Profit Organizations, Neighborhood Associations

**EN-3.3** Advocate for innovative incentive mechanisms by which renters and landlords can co-invest in weatherization and building performance improvements that are economically sound for both parties.



#### IMPLEMENTERS:

Insurance Industry, Local Governments

Recommendation

## Expand use of renewable energy

EN-4

Increase accessibility and expand the use of distributed (on-site sources) and utility-scale <u>renewable energy</u> and storage technology through policies, practices and technological development.

### STRATEGIES

**EN-4.1** Set percent renewable energy targets that align with regional and local GHG emissions reduction targets referenced in EN-1.



## OP IMPLEMENTERS:

Local Governments, Electric Utilities, Private Sector EN-4.2 Expand affordability of renewable energy purchasing options by investing in inclusive financing and solar co-ops.



IMPLEMENTERS:

Non-Profit Organizations, Local Governments. Private Sector, Electric Utilities. Financial Institutions, Philanthropic Community, Community-Based Organizations

EN-4.3 Seek alternative funding sources for expanding renewable energy purchasing options, including public-private partnerships and regional collaboration on grant opportunities, particularly for historically under-resourced communities.



IMPLEMENTERS:

Local Governments, Private Sector, Philanthropic Community, Academic Institutions

EN-4.4 Develop incentives for new properties to be solarready or include a minimum amount of solar energy production per property.



IMPLEMENTERS:

Local Governments

EN-4.5 Prepare for the use of <u>vehicle-to-grid (V2G)</u> technology.



IMPLEMENTERS:

Local Governments, Private Sector. **Electric Utilities** 

EN-4.6 Identify and expand opportunities that offer incentives for the private sector and academic institutions to advance research and bring to market strategies for distributed energy technologies.



IMPLEMENTERS:

Academic Institutions, Private Sector, Financial Institutions, Local Governments, Non-Profit Organizations

**EN-4.7** Advocate for state and federal laws and programs that expand all opportunities for solar energy deployment statewide including rooftop solar on residential, commercial and industrial facilities.



OP IMPLEMENTERS:

Local Governments. Non-Profit Organizations, Community-Based Organizations, Private Sector, Advocacy Organizations

## EN-5

## Enable grid-independent energy and waste-to-energy systems

Enable grid-independent energy and waste-to-energy systems.

#### STRATEGIES

EN-5.1 Evaluate and advocate for changes in existing land development regulations and standards regarding the installation and use of energy-efficient and small-scale distributed renewable and modular waste-to-energy systems that are grid independent, while maintaining the integrity of the urban development boundary and ensuring that such policies do not promote suburban sprawl. Waste-to-energy systems should be coupled with a zero waste plan.



## OP IMPLEMENTERS:

Local Governments, Non-Profit Organizations

## Utilize distributed renewable energy for emergency management

EN-6

Utilize distributed renewable energy technologies for emergency management and disaster recovery, including vehicle-to-grid (V2G) technologies.

#### STRATEGIES

EN-6.1 Partner with stakeholders to pilot distributed solar + distributed storage (such as V2G) energy systems at hurricane shelters, buildings that house frontline populations (e.g. nursing homes), or government operations centers for disaster recovery and emergency management.



#### IMPLEMENTERS:

Local Governments, Electric Utilities, Private Sector, School Districts

EN-6.2 Support and advocate for the development of energy security models for solar + storage during disaster recovery, prioritizing frontline communities.



## OP IMPLEMENTERS:

Local Governments, Non-Profit Organizations, Community-Based Organizations, Electric Utilities. Private Sector. Academic Institutions

EN-6.3 Prioritize renewable energy and distributed storage (such as V2G) within emergency management plans that ensure continual energy access during emergencies and disaster recovery.



#### IMPLEMENTERS:

Local Governments, Regional Planning Councils





## EN-7

## Reduce renewable energy and energy efficiency soft costs

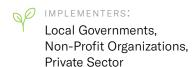
Streamline permitting and administrative processes to reduce the <u>soft costs</u> associated with advancing energy efficiency, renewable energy and storage.

#### STRATEGIES

**EN-7.1** Adjust zoning policies to provide incentives, such as expedited permitting, for energy-efficient practices and renewable energy.



EN-7.2 Reform and innovate permitting processes as they relate to renewable energy and energy efficiency, including expanded training, clarifying and making rules more accessible, expediting permitting processes, reducing or eliminating permitting fees and improving the convenience of inspections for property owners and local businesses.





## **EQUITY**

GOAL: Guide and support Compact stakeholders in understanding, developing and implementing equitable processes and equitable solutions when reducing greenhouse gas emissions and adapting to climate change. To ensure that all can participate and prosper, approaches shall consider systemic socioeconomic and racial inequities and other local factors that have led to discrimination and adversity.



As cities and counties across Southeast Florida strive to build a sustainable, resilient and prosperous region, the resulting public policies, programs and projects must produce benefits that are shared by all.

Climate change functions as a "threat multiplier," increasing individuals' exposure and sensitivity to extreme weather, flooding, sea level rise and extreme heat, thus reducing their capacity to respond to current and future climate impacts. This multiplier effect is particularly burdensome for, and at times disproportionately borne by, individuals with low wealth or limited income and people of color due to structural and institutional forms of racism, such as housing discrimination and segregation. Additional <u>frontline communities</u>, which are frequently highly exposed to climate risks with fewer resources, capacity, safety nets, or political power include older adults, the unhoused, immigrants, differently-abled people, youth, outdoor workers, non-English speakers and those with chronic health conditions. Individuals with multiple vulnerability factors — such as being a person of color, a non-English speaker and low income — experience cascading climate impacts more acutely.

Stakeholders should identify frontline communities within their own localities and assess how to deliver equitable processes and equitable outcomes. Individuals, neighborhoods and communities in Southeast Florida may experience geographic vulnerability if they have proximity to a current or future hazard (e.g., if they live in a low-lying area prone to flooding or a heat island). Due to structural barriers, some groups experience socioeconomic vulnerability because they lack the resources and opportunities, financial or other, to be able to mitigate or avoid a hazard. Frontline communities may be left behind by recent economic booms or displaced from their higher-elevation homes or businesses, resulting in increased challenges to equitably adapting to climate change.

Equity means that policymaking, service delivery and distribution of resources account for the different histories, challenges and needs of the people served. Equity differs

3 Derived from San Antonio, https://www. sasustainability.com/ category/climate-equity

4 https:// sfregionalcouncil.org/ seven50-vision/ from equality, which treats everyone the same despite disparate outcomes. A climate equity framework prioritizes frontline communities and people who contribute least to climate change. Climate equity ensures that these communities play a central role in the transformation of the systems that have established and continue to perpetuate the unequal burden of climate impacts,<sup>3</sup> and that they directly benefit from a just transition to a low-carbon, resilient community.

The Compact shares the Southeast Florida Regional Partnership's definition of equity, as outlined in the Seven50: SE Florida Prosperity Plan<sup>4</sup>:

Equity: Just and fair inclusion. The goal of equity must be to create conditions that allow all individuals and communities to reach their full potential to the benefit of the individual and the larger regional community. An equitable region is one in which all can participate and prosper in their communities and in the regional economy, and where benefits and burdens are shared fairly.

RCAP 3.0 seeks to provide guidance to center equity as an integral part of climate mitigation and resilience planning, program and policy development, project design and decision-making for budgeting and investments. Efforts to abate carbon pollution and adapt to climate change impacts must actively seek, include and prioritize direction from frontline communities while ensuring that such initiatives reduce existing burdens nd produce benefits for these communities.

## Recommendations

Recommendation

## Ensure equitable processes and outcomes in climate change action

EQ-1

Ensure that practices, policies, programs and investments addressing climate change are shaped by equitable processes and achieve equitable outcomes.

STRATEGIES

**EQ-1.1** Determine appropriate and locally relevant performance metrics and monitor for climate equity outcomes with input from members of diverse communities on metrics and methods for ensuring data validity.



#### IMPLEMENTERS:

Local Governments, Tribal Governments, Community-Based Organizations, Non-Profit Organizations, Regional Agencies, Southeast Florida Regional Climate Change Compact EQ-1.2 Incorporate climate equity considerations and socioeconomic data in fiscal planning, budgeting, project prioritization and program and policy development. Identify and prioritize communities that such efforts seek to benefit.



**EQ-1.3** Incorporate climate equity in comprehensive, strategic and other relevant plans.



#### IMPLEMENTERS:

Local Governments. Tribal Governments, Regional Agencies

## Build intersectional climate equity knowledge

Intentionally build awareness and capacity in local governments to understand and address the intersectionality of equity and climate change.

STRATEGIES

**EQ-2.1** Ensure that all local government staff and elected officials have the opportunity to participate in ongoing climate equity and environmental justice training.



#### IMPLEMENTERS:

Local Governments, Tribal Governments, Community-Based Organizations, Non-Profit Organizations, **Academic Institutions** 

- **EQ-2.2** Identify existing curricula or training options. If no appropriate training exists, develop or commission the development of curricula for local government staff on topics such as:
  - How systemic inequity and racism are threat multipliers for climate change
  - How to design and implement equitable climate solutions through collaboration among community groups and local government leaders



## OP IMPLEMENTERS:

Local Governments, Tribal Governments, Community-Based Organizations, Non-Profit Organizations, **Academic Institutions** 

## **Build the capacity of frontline communities**

## EQ-3

Build the capacity of frontline communities to identify, analyze, communicate and act upon their community's <u>climate resilience</u> needs and priorities.

## STRATEGIES

**EQ-3.1** Host trainings or workshops for existing community leaders, and those whom they nurture for next generation leadership, to access and understand local climate information related to their communities.



#### IMPLEMENTERS:

Academic Institutions, Art and Cultural Organizations, Local Governments, Community-Based Organizations, Non-Profit Organizations, Libraries

**EQ-3.2** Support community leaders in developing, messaging and selecting a medium relevant to their communities by providing access to regional climate communications materials.



#### IMPLEMENTERS:

Community-Based Organizations, Non-Profit Organizations, Art and Cultural Organizations, Academic Institutions, Local Governments, Tribal Governments, Southeast Florida Regional Climate Change Compact

**EQ-3.3** Use approaches, such as a community liaison framework, that position community members and leaders to serve as a bridge between government and their communities on climate-related issues and opportunities.



#### IMPLEMENTERS:

Local Governments, Tribal Governments, Southeast Florida Regional Climate Change Compact, Community-Based Organizations, Non-Profit Organizations, Academic Institutions

Recommendation

## Develop partnerships with the community to co-create solutions

EQ-4

Form mutually beneficial partnerships with community organizations, community leaders and other trusted messengers to co-create engagement, outreach and decision-making processes. Assess frontline community needs and strengths. Elevate diverse voices and community priorities to inform policies, programs and projects.

**EQ-4.1** Identify and connect with existing, trusted community leaders who serve as representatives of their community's needs and priorities. Formal or informal community leaders could include:



#### IMPLEMENTERS:

Local Governments, Tribal Governments, School Districts, Community Leaders

- Faith leaders
- Schools officials
- · Leaders of community organizations
- Cultural group leaders
- Student and youth leaders
- **EQ-4.2** Conduct outreach to community members and leaders when there are opportunities for public input in current decision-making processes.



#### IMPLEMENTERS:

Local Governments, Tribal Governments, Community-Based Organizations, Non-Profit Organizations, Consultants/Contractors

EQ-4.3 Create opportunities early in decision-making processes for frontline community members to help shape the vision and plan for infrastructure, adaptation and mitigation projects that affect their community.



#### IMPLEMENTERS:

Academic Institutions, Local Governments, Tribal Governments, Regional Agencies, Consultants/Contractors

**EQ-4.4** Include frontline community members in regular comprehensive reviews of critical infrastructure, such as wastewater and stormwater infrastructure, even in the absence of resident complaints.



## IMPLEMENTERS:

Local Governments, Tribal Governments, Regional Agencies, Water Utilities

**EQ-4.5** Develop <u>participatory budgeting</u> processes for resiliency investments.



### IMPLEMENTERS:

Local Governments, Tribal Governments, Community-Based Organizations, Non-Profit Organizations

EQ-4.6 Identify and engage with community-based organizations to establish and maintain partnerships, trusting relationships and social capital in the community.



#### IMPLEMENTERS:

Local Governments, Tribal Governments, Academic Institutions

EQ-4.7 Co-design, implement and evaluate processes, strategies and materials with communities regarding climate issues that can be shared by trusted partner organizations and that align with community priorities. Choose facilitators through community input.



### IMPLEMENTERS:

Local Governments, Tribal Governments, Southeast Florida Regional Climate Change Compact, Community-Based Organizations, Non-Profit Organizations, Academic Institutions



## Foster ongoing dialogue between the community and local government

Encourage ongoing dialogue between and among local elected officials, local government staff and frontline communities about local climate impacts, community needs and priorities to build awareness and inform decision making.

STRATEGIES

## **EQ-5.1**

Create opportunities for in-person discussions between local governments and frontline communities about the unique climate challenges and opportunities present or anticipated in their communities. Begin with listening sessions with frontline community members to understand local issues and priorities and identify local leaders. Provide sufficient information and technical assistance in advance to have meaningful dialogue. Identify existing community meetings where climate conversations can be added to agendas.



#### IMPLEMENTERS:

Local Governments, Tribal Governments, Philanthropic Community, Community-Based Organizations, Faith-Based Organizations

## EQ-5.2

Hold listening sessions, meetings and forums that are accessible to the community and attend existing community meetings and gatherings. Communication venues should be:

- Physically and/or virtually accessible (i.e. places that people can walk and bike/roll to or can be reached by transit)
- Safe for all community members
- Located in places that communities value as gathering spaces (e.g., community centers and cultural centers)
- Led in, or translated into, the primary language(s) of the community
- · Scheduled at various times to accommodate different schedules
- Targeted towards various demographics, including youth
- Sufficiently staffed with government representation from different departments so that community questions are dequately answered



## MPLEMENTERS:

Local Governments, Tribal Governments, Community-Based Organizations, Neighborhood Associations, Consultants/Contractors

- **EQ-5.3** Provide resources or compensation to remove potential barriers for community participation, including:
  - · Providing childcare for parents attending
  - · Providing food if held in the evening
  - Providing or facilitating transportation



IMPLEMENTERS:

Local Governments, Tribal Governments, Philanthropic Community, Faith-Based Organizations, Neighborhood Associations, Non-Profit Organizations, Community-Based Organizations, Consultants/Contractors

**EQ-5.4** Provide sufficient funding, staff time and resources for community engagement within project budgets.

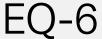


// IMPLEMENTERS:

Local Governments, Tribal Governments

Recommendation

## Integrate social vulnerability data



Integrate and analyze social vulnerability data as part of all local government and agency processes.

#### STRATEGIES

EQ-6.1 Review and analyze existing social vulnerability data and projected risks due to climate impacts, ensuring such data is incorporated in vulnerability assessments and applied to local contexts. When integrating and exploring socioeconomic data, disaggregate by race, income, housing tenure, unemployment, disability, transit dependence, etc. Embed locally relevant social vulnerability data and planning tools in decision-making processes and when developing equitable approaches and solutions.



IMPLEMENTERS:

Local Governments, Tribal Governments, Consultants/Contractors, Health Care Sector, Regional Agencies

EQ-6.2

Use social vulnerability data to drive decision-making for regulatory frameworks, infrastructure locations and relocation costs. Balance the use of cost-benefit analysis or economic valuation approaches, which may result in inequitable investments in areas with relatively high property values, with the valuation of social and environmental factors. Create or amend existing planning documents to ensure sufficient mitigation of local social vulnerabilities exacerbated by climate change.



IMPLEMENTERS:

Local Governments, Tribal Governments, Regional Agencies

- **EQ-6.3** Create an accessible, public-facing toolkit of trusted social vulnerability data resources so stakeholders can find usable and actionable data. Some examples are:
  - Florida Institute of Health Innovation reports
  - Centers for Disease Control and Prevention Social Vulnerability Index and reports
  - U.S. Census data
  - U.S. Global Change Research Program Climate and Health Assessment
  - · County and municipal data
  - Asset Limited, Income Constrained, Employed (ALICE) Reports
  - U.S. Environmental Protection Agency (EPA)
     Environmental Justice Screening and Mapping Tool



IMPLEMENTERS:

Local Governments, Tribal Governments, Community-Based Organizations, Non-Profit Organizations, Regional Agencies

Recommendation

## Prioritize investments that simultaneously address equity and climate

## EQ-7

Prioritize investments in infrastructure/services that promote economic mobility, health and safety for all community members while cutting greenhouse gas emissions and adapting to climate change.

#### STRATEGIES

EQ-7.1 Assess local social vulnerabilities in relation to climate change impacts and the infrastructure services, infrastructure design, land use (including housing) and other built environment components needed to reduce those vulnerabilities over time.



IMPLEMENTERS:

Local Governments, Tribal Governments, Academic Institutions, Non-Profit Organizations, Community-Based Organizations, Regional Transportation Agencies, Regional Agencies

- **EQ-7.2** Prioritize investments that promote economic mobility, health and safety while addressing climate change causes and impacts. Examples are:
  - Providing affordable, convenient and reliable transit
  - Implementing <u>Complete Streets</u> policies, programs and projects



IMPLEMENTERS:

Local Governments, Tribal Governments, Regional Transportation Agencies, Regional Agencies

- Establishing or expanding car-share and micromobility programs
- Preserving and adding affordable housing accessible to transit and other public infrastructure, including schools and community spaces
- Using green/nature-based infrastructure to reduce urban heat, flooding and other climate change impacts
- Maintaining and enhancing community recreation spaces

Recommendation

## Address economic development in tandem with climate change

Address economic mobility and equitable economic development as they relate to climate change impacts and solutions.

STRATEGIES

**EQ-8.1** Create workforce opportunities and training programs that advance the <u>just transition</u> to a resilient region.



#### IMPLEMENTERS:

Local Governments, Tribal Governments, Non-Profit Organizations, Community-Based Organizations, Private Sector, Economic Development Organizations

EQ-8.2 Develop integrative policies, plans and initiatives that solve multiple challenges — simultaneously addressing climate change, reducing socioeconomic disparities and increasing economic resilience — to ensure that the transition to a low-carbon, resilient economy benefits historically disinvested communities and drives growth in industries that offer living wage jobs across multiple skill levels.



### IMPLEMENTERS:

Local Governments, Tribal Governments, Economic Development Organizations



Rising to meet the existential challenge presented by climate change in Southeast Florida requires the partnership, engagement and action of a myriad of stakeholders — governments agencies, the business community, schools and local youth, civil society and, critically, the communities impacted first and worst by climate change and with the least resources to respond. Good governance practices suggest and experience has shown that the hallmark of an equitable, resilient and climate-prepared community is one that is informed and engaged collaboratively and in a sustained manner.

There are several principles that underpin equitable outreach and sustained community-driven engagement. First, such strategies support trustworthy, transparent and effective communication and partnership with the community regarding climate risks and opportunities. Second, it centers the diverse perspectives, priorities and lived experiences of residents. Third, public policy responses meet community needs and reflect community values. Finally, it builds community ownership to ensure communities have a direct say over what is needed to survive and thrive in the face of climate change. Such approaches aim to connect meaningfully, respond to challenges collaboratively and co-design approaches and solutions with the community in ways that build the power of diverse organizations and individuals to engage in collective action toward shared community goals. Participatory governance, increased collaboration and partnership, and sustained community engagement result in more effective, creative and durable climate solutions that have a greater chance of being widely accepted.

Recommendation

# Assess community needs, assets and priorities to guide collaboration

# EC-1

Assess community needs, assets and priorities to guide collaboration and co-design of communications, outreach and engagement methods used to inform decision making related to mitigating and adapting to climate change.

# STRATEGIES

EC-1.1 Map and build relationships with organizations, community leaders and other stakeholders, including community-based organizations, advocacy organizations, neighborhood collaboratives, academic institutions, K-12 schools and youth groups, professional associations, the business community and faith-based organizations.



# OP IMPLEMENTERS:

Local Governments, Southeast Florida Regional Climate Change Compact

EC-1.2 Create accessible and inclusive spaces to convene local stakeholders such as advocacy organizations, neighborhood collaboratives, community-based organizations, academic institutions, professional associations, the business community and faith-based organizations to understand community needs, priorities, assets and capacities.



# IMPLEMENTERS:

Local Governments, Academic Institutions, Non-Profit Organizations, Faith-Based Organizations, Private Sector, Advocacy Organizations

**EC-1.3** Assess, understand and implement community preferences for communications, outreach and engagement, and implement community priorities to ensure outreach is effective and well received.



# OP IMPLEMENTERS:

Local Governments, Academic Institutions, Non-Profit Organizations, Faith-Based Organizations, Private Sector, Advocacy Organizations

Recommendation

# Advance climate-informed communities

# EC-2

Advance climate-informed communities by ensuring that those impacted by climate change and government actions/processes to address climate change are provided ample and appropriate educational resources, and are engaged in the co-design and sharing of people-centered communication materials and strategies informed by their own lived experiences.



**EC-2.1** Provide clear, direct and open channels of communication and points of contact within local government so as to allow community members to provide input at their convenience.



EC-2.2 Create communications and messaging that are easy to understand and not overly academic or scientific in nature to broaden understanding of climate issues, while ensuring technical information is available to community members who want it.



### IMPLEMENTERS:

Local Governments, Academic Institutions, News Media

**EC-2.3** Publish major communications in the languages that represent the local demographics and specifically include the languages of <u>frontline communities</u>.



# IMPLEMENTERS:

Local Governments

EC-2.4 Develop hyper-localized climate communications by engaging in deep listening and working collaboratively and iteratively with communities to identify trusted messengers, effective modalities for communications and key topics to craft tailored messages for diverse audiences. Support and compensate, as appropriate, trusted messengers and organizations to help facilitate information sharing.



### IMPLEMENTERS:

Local Governments, Academic Institutions, Non-Profit Organizations, Faith-Based Organizations, Private Sector, Advocacy Organizations

EC-2.5 Create open data platforms and digital tools with communities that allow for increased transparency, accountability and the development of solutions for climate action. Share data sets produced by federal, state and local government, academic research and community-based participatory research with communities. Qualitative data and stories should be incorporated into the collection and display of quantitative data.



# IMPLEMENTERS:

Local Governments, Academic Institutions, Community-Based Organizations, Non-Profit Organizations, Southeast Florida Regional Climate Change Compact

EC-2.6 Exchange resources with the community such as maps, photos and personal narratives/stories. Engage the community in the creation of some of the qualitative data and resources such as through <a href="mailto:photo-voicing">photo-voicing</a> projects, storytelling and town hall-style meetings.



### IMPLEMENTERS:

Local Governments, Community-Based Organizations, Southeast Florida Regional Climate Change Compact



EC-2.7 Leverage local and regionally recognized and coordinated communications systems such as the Compact Newsletter, local government newsletters, social media, print media, radio, television, e-blasts and messages through communications channels of community-based organizations to notify community members of upcoming projects, programs and opportunities for engagement.



EC-2.8 Utilize visual arts, signage, installations and participatory events to creatively communicate the localized impacts of climate change and avenues for community action, such as the Miami-Dade County's Climate of Art yearly event and the High Water Line Storm Drain public art campaign.



) IMPLEMENTERS:

Local Governments, Community-Based Organizations, Art and Cultural Organizations

EC-2.9 Design public outreach and messages in a mixture of media, including non-written forms such as verbal videos or graphic signage. Conduct outreach and provide education for varying abilities and in multiple languages, and provide interpreters at public meetings and workshops to engage diverse audiences.



IMPLEMENTERS:

Local Governments

EC-2.10 Measure the impact of the communication methods through pre- and post- communication campaigns, outreach and engagement surveys. Track the number of people engaged and the type of engagement such as social media, in-person outreach or virtual.



Local Governments

Recommendation

# Expand collaborative and sustained community engagement

EC-3

Invest in expanded, culturally-sensitive, collaborative and sustained engagement efforts that connect local climate change issues and solutions to related community-identified urgent needs and long-term challenges.

STRATEGIES

EC-3.1 Allocate operating budget and staff resources to support sustained community outreach and engagement. Ensure grant applications incorporate budget for such activities. Develop feasible mechanisms and channels to provide compensation to partners as appropriate.



IMPLEMENTERS:
Local Governments



EC-3.2 Develop and promote multiple avenues and points of entry to bolster people and communities for collective civic engagement and community action on climate change issues. This could include hosting in-person or virtual public meetings or town halls, hosting charrettes and workshops, community listening sessions, presentations, tabling at public events, arts initiatives, and creating communications campaigns that engage residents through multiple channels to maintain and create open dialogues. Attend events that the community is already hosting/has already scheduled.



IMPLEMENTERS:

Local Governments, Community-Based Organizations

EC-3.3 Understand and integrate best practices, tools and resources for equitable outreach, engagement and enhanced literacy, such as but not limited to "The Spectrum of Community Engagement<sup>5</sup>."



IMPLEMENTERS:

Local Governments, Community-Based Organizations

EC-3.4 Partner with trusted community leaders/messengers in frontline communities to co-create outreach strategies and engagement tools that reflect the culture, values and priorities of the community.



IMPLEMENTERS:

Local Governments, Community-Based Organizations

EC-3.5 Include equity accommodations for communications, outreach and engagement, such as interpreters, captions on virtual meetings, providing multiple meeting times, providing childcare, utilizing multiple mediums and compensating participants as appropriate.



IMPLEMENTERS:

Local Governments, Southeast Florida Regional Climate Change Compact

Recommendation

# Increase participatory governance

EC-4

5 González, R. 2019. <u>The</u> <u>Spectrum of</u> Community

Engagement

to Ownership.

Facilitating

Power.

Increase participatory governance through building community ownership regarding the development of, and direct community action on, climate solutions that reflect community vision and values.

STRATEGIES

EC-4.1 Invest financial and other resources to support the capacity building of community-based organizations engaged in the development and implementation of climate solutions.



IMPLEMENTERS:

Philanthropic Community, Non-Profit Organizations, Local Governments



EC-4.2 Educate the public on climate change issues and support community advocacy and civic engagement on such issues, including voter participation.



IMPLEMENTERS:

Community-Based Organizations, Advocacy Organizations, Academic Institutions

EC-4.3 Set forth planning, policy-making and budget processes that explicitly involve community partners at the outset.

Develop processes and opportunities for participatory budgeting and develop budgetary formulas that ensure equity.



IMPLEMENTERS:

Local Governments, Community-Based Organizations

EC-4.4 Improve oversight and democratic governance through the use of citizen advisory boards and oversight committees, particularly as it relates to the allocation of investments and capital projects. Include representatives from frontline communities.



IMPLEMENTERS:

**Local Governments** 

**EC-4.5** Organize and/or participate in community forums and focus groups that include elected officials.



IMPLEMENTERS:

Community-Based Organizations

**EC-4.6** Partner with community-based organizations to implement pilot projects.



IMPLEMENTERS:

Local Governments, Community-Based Organizations

**EC-4.7** Co-create measurable outcomes and milestones in order to increase accountability and drive equitable resilience solutions.



IMPLEMENTERS:

Local Governments, Community-Based Organizations

**EC-4.8** Increase transparency, progress reporting and metrics related to climate change action.



IMPLEMENTERS:

Local Governments, Southeast Florida Regional Climate Change Compact



# NATURAL SYSTEMS

GOAL: Protect, restore and properly manage natural systems and the services they provide to society and Southeast Florida while enhancing their resilience and improving their capacity to support climate adaptation and carbon sequestration.

Southeast Florida's natural areas are globally unique and support a web of life not found anywhere else. These natural areas depend upon specific temperature, water and salinity conditions. Coral reefs and seagrass meadows grow in clear, shallow seawater with abundant sunlight and stable temperatures, while mangroves thrive in brackish areas between the low- and high-tide lines. Freshwater-dependent hardwood hammocks, pine rockland forests and pine flatwoods support an abundance and diversity of rare plants and animals unique to the region. The Everglades' wetlands and tree islands depend on seasonal rainfall patterns that have existed for centuries, along with adequate freshwater flows. Climate change threatens many of these already stressed natural assets, which are important not only for their intrinsic value but for the many cultural, health and economic benefits they provide to society.

These ecosystems are essential to Southeast Florida's quality of life and economy. Natural areas such as wetlands and forests provide many valuable services, such as holding flood waters and recharging the drinking water aquifer. Coral reefs, estuaries and mangroves provide critical habitats that are vital to fisheries and support the fishing, diving and eco-tourism industries. Coastal systems also serve as the front lines of defense from storms, waves and erosion and help to reduce risk. Beaches and dunes protect the coast while providing a key attraction for millions of visitors.

Natural systems also serve as a key solution to climate challenges — increasing adaptive capacity through attenuation of flooding, mitigating heat island effects, improving air and water quality, as well reducing emissions through carbon sequestration. The ocean and coastal ecosystems — or "blue carbon" ecosystems — also play a key role in removing and storing carbon. Ensuring that these natural areas survive and thrive into the future is essential to efforts to address the root causes of climate change and to build resilience to impacts.

In Southeast Florida, it is often said that the environment is the lifeblood of our economy. There are several analyses that support this assertion. An economic valuation analysis commissioned by the Everglades Foundation found that the <u>Comprehensive Everglades</u> <u>Restoration Plan (CERP)</u> could generate an increase in economic benefits of approximately \$46.5 billion from restoration alone<sup>6</sup>. A 2004 study indicated that Biscayne Bay contributed

6 McCormick, B. et al. (2010). Measuring the Economic Benefits of America's Everglades Restoration: An Economic Evaluation of Ecosystem Services Affiliated with the World's Largest Ecosystem Restoration Project. Mather Economics. https://www. mathereconomics.com/ casestudy/measuringthe-economic-benefitsof-americas-everglades-

restoration/

- 7 Johns, G. (2004). Biscayne Bay Economic Study. Hazen and Sawyer. https://www. hazenandsawyer.com/ projects/biscayne-bayeconomic-study
- 8 Towle, E., et al. (2020). Coral Reef Conditions: A Status Report for Florida's Coral Reefs. U.S. National Oceanic and Atmospheric Administration Coral Reef Conservation Program. https:// repository.library.noaa. gov/view/noaa/24193

roughly \$6.3 billion in income to Miami-Dade County residents, 137,600 jobs and \$627 million in tax revenue to the county. And Florida coral reefs are estimated to generate \$4.4 billion in local sales, \$2 billion in local income and 70,400 jobs8.

In the face of mounting climate change impacts, aggressive action is needed to ensure that these natural areas and the species they support are not lost. Thoughtful land-use planning, resource management strategies, protection and restoration efforts can help build the resilience of natural systems and support species and habitats to adapt, migrate or transition. As we adapt infrastructure to changing climate conditions, intentional planning will be required to ensure connection to and expanded integration of nature-based solutions.

# Recommendations

# Foster awareness of the value of natural systems and climate risks

# NS-1

Foster public awareness regarding the scale of loss and impacts of climate change on the region's natural systems and ecosystem services, their economic value and benefits in both mitigating and building resilience to climate change.

# STRATEGIES

**NS-1.1** Conduct public opinion research on community values to inform effective communication strategies regarding climate change impacts, and how natural systems can help mitigate climate change and help our community adapt.



### IMPLEMENTERS:

Non-Profit Organizations, Philanthropic Community, Academic Institutions

NS-1.2 Create ecosystem education opportunities within urban parks and accessible green spaces. Link educational initiatives with clear action steps to accelerate conservation and restoration and create opportunities for every generation to understand and contribute to solutions.



# IMPLEMENTERS:

Non-Profit Organizations, Community-Based Organizations, Philanthropic Community, Academic Institutions, Local Governments

NS-1.3 Develop communications strategies and materials regarding climate impacts on ecological sites with community recognition or significance, as well as regional ecosystem services affected by climate change including their ecological, economic, health and intrinsic values.



# OP IMPLEMENTERS:

Non-Profit Organizations, Community-Based Organizations, Philanthropic Community, Academic Institutions, Local Governments

NS-1.4 Disseminate information on the value of natural systems and the use of nature-based approaches to adapt to and mitigate climate change as part of the solution-set. Communication strategies should be informed through local public opinion research.



IMPLEMENTERS:

Non-Profit Organizations, Community-Based Organizations, Philanthropic Community, Academic Institutions, Local Governments, Faith-Based Organizations, Private Sector

Recommendation

# Assess natural systems' vulnerabilities and economic benefits

# NS-2

Assess the climate-related vulnerabilities of and economic benefits provided by natural systems/ecosystems services within the region.

# STRATEGIES

NS-2.1 Ensure that risk to natural systems and ecosystem services are analyzed as part of vulnerability assessments. Natural systems should be incorporated within projects identified in vulnerability assessments, as appropriate.





NS-2.2 Conduct and disseminate an updated economic valuation study on the region's natural resources and ecosystem services. Ensure climate adaptation, resilience and carbon reduction benefits are included in addition to the myriad of other benefits provided by these systems.



IMPLEMENTERS:

Academic Institutions, Local Governments, Non-Profit Organizations

Recommendation

# Revise environmental regulations to account for climate change

# NS-3

Examine and propose revisions to environmental regulations across multiple levels of government to account for the effects of climate change and to encourage natural systems protection and restoration to adapt to climate change.

NS-3.1 Create a work group to review and propose revisions to current environmental regulations to adapt to or prevent climate impacts. The review should consider current and future conditions related to increasing temperature, drought, extreme rainfall, storm surge, saltwater intrusion and sea level rise. Evaluate secondary and tertiary impacts that may be unaccounted for in current regulations.



### IMPLEMENTERS:

Southeast Florida Regional Climate Change Compact, Local Governments. Non-Profit Organizations, Academic Institutions



STATE/FEDERAL PARTNERS:

FDEP, FWC, NPS, USFWS, USFS, EPA, NOAA

# Protect, restore and manage natural systems

# NS-4

Protect, restore and ensure proper management of natural systems.

# STRATEGIES

NS-4.1 Strengthen protections, expand restoration initiatives and ensure best management practices for existing natural systems to minimize the loss of critical habitats and resources such as wetlands, seagrass beds, mangrove forests, coral reefs, fisheries and urban forests.



OP IMPLEMENTERS:

Local Governments. Tribal Governments, Non-Profit Organizations



STATE/FEDERAL PARTNERS:

FDEP, FWC, USFWS, NPS, NOAA, EPA

NS-4.2 Increase collaboration with Tribal governments to enhance stewardship of resources and incorporate traditional ecological knowledge into management, restoration and preservation efforts.



IMPLEMENTERS:

Non-Profit Organizations, Academic Institutions, Local Governments, **Tribal Governments** 



STATE/FEDERAL PARTNERS:

FDEP, FWC, NPS

# Advance the use of nature-based solutions

# NS-5

Advance the use of green infrastructure, nature-based solutions or hybrid infrastructure approaches at the regional scale.

NS-5.1 Expand the use of green infrastructure, nature-based solutions or hybrid infrastructure approaches as a best practice when advancing resilience initiatives and projects. These include but are not limited to the use of living shorelines; green or hybrid infrastructure for stormwater management, flood attenuation and water quality improvements; urban green space for mitigating heat; coastal habitat protection and restoration for erosion control and coastal risk reduction; coastal and marine ecosystems or "blue carbon" for carbon sequestration and storage.



### IMPLEMENTERS:

Local Governments, Regional Agencies, Non-Profit Organizations, Water Utilities, SFWMD



STATE/FEDERAL PARTNERS:

FDEP, FWC, USACE

NS-5.2 Conduct localized studies, research and monitoring, and develop appropriate methodologies regarding the opportunities for natural systems, nature-based solutions and hybrid infrastructure to support climate resilience, adaptation and carbon reduction goals within the region. Determine under which circumstances and conditions nature-based and hybrid infrastructure approaches are technically feasible and develop intensity-durationfrequency curves to demonstrate the level of flood attenuation possible based on design storm events. Such studies should also include quantifying risk reduction, sequestration, water quality and other benefits and recommendations for appropriate application of use. Consider short-term and long-term benefits within such methodologies. Ensure projects of multiple scales are evaluated. Develop a business case that accounts for the return on investment, community cost-savings and other socioeconomic factors.



IMPLEMENTERS:

Non-Profit Organizations, Academic Institutions, Private Sector



STATE/FEDERAL PARTNERS: FDEP

NS-5.3 Identify specific locations and general conditions that could utilize living shorelines in place of, or in combination with, seawalls, as well as other nature-based approaches. Create a shoreline characterization map for tidally influenced waterways.



IMPLEMENTERS:

Non-Profit Organizations, Local Governments, Academic Institutions



STATE/FEDERAL PARTNERS:

FDEP

NS-5.4 Develop regulations that incentivize the use of nature-based approaches where feasible and streamline the regulatory and permitting environment to facilitate use. Make any necessary updates to various local and regional plans to ensure alignment and reduce potential barriers to facilitate the expanded use of nature-based solutions. Plans that should be reviewed include, but are not limited to, comprehensive plans, land use plans, stormwater master plans, hazard mitigation plans and transportation plans.





STATE/FEDERAL PARTNERS: FDEP, FWC, FDOT

**NS-5.5** Advocate for the inclusion of nature-based solutions in grant programs.



IMPLEMENTERS:

Local Governments, Regional Agencies, Non-Profit Organizations, Advocacy Organizations



STATE/FEDERAL PARTNERS:

FDEP, EPA, NOAA, FEMA

**NS-5.6** Develop long-term maintenance manuals for green and hybrid infrastructure, inclusive of specifications for green and hybrid infrastructure.



IMPLEMENTERS:

Local Governments, Regional Agencies, Non-Profit Organizations

Recommendation

# Implement sustainable financing

NS-6

Secure and implement sustainable financing for the monitoring, protection, restoration and management of natural areas and ecosystem services, and to advance nature-based solutions.

STRATEGIES

NS-6.1 Implement innovative financing mechanisms that provide loans for projects that promote the preservation of natural capital, such as the European Investment Bank's Natural Capital Financing Facility.



IMPLEMENTERS:

Non-Profit Organizations, Philanthropic Community, Academic Institutions, Local Governments, Regional Agencies

NS-6.2 Implement natural capital financing through current local financing institutions in Southeast Florida.



IMPLEMENTERS:

Financial Institutions, Local Governments, Regional Agencies



NS-7

# Promote collaborative land acquisition programs

Promote collaborative federal, state and local government conservation land acquisition and easement programs.

STRATEGIES

NS-7.1 Promote and advocate for sufficient funding for the Florida Forever conservation land acquisition program.



IMPLEMENTERS:

Non-Profit Organizations, Local Governments, **Advocacy Organizations** 



STATE/FEDERAL PARTNERS:

**FDEP** 

NS-7.2 Partner with local state legislators to file legislation for individual land acquisition projects under the Florida Forever program and other programs to demonstrate the demand for land acquisition funding.



IMPLEMENTERS:

Non-Profit Organizations, Local Governments



STATE/FEDERAL PARTNERS:

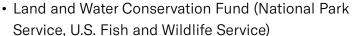
**FDEP** 

NS-7.3 Identify federal funding programs for local land conservation initiatives based on specific ecosystem characteristics and secure funds. Potential federal land conservation programs include:



IMPLEMENTERS:

Academic Institutions, Non-Profit Organizations, **Local Governments** 









 Agricultural Conservation Easement Program (U.S. Department of Agriculture)



STATE/FEDERAL PARTNERS:

NPS, USFWS, USFS, USDA

# Support CERP and other local/regional projects advancing resilience

NS-8

Advocate for continued implementation and funding for the Comprehensive Everglades Restoration Plan at the state and federal level and support for other non-CERP projects within the larger Everglades system that advance resilience. NS-8.1 Provide political and financial support to the Comprehensive Everglades Restoration Plan (CERP) and its updated version, which is fundamental to Everglades restoration. Integrate both climate change mitigation and adaptation considerations into CERP implementation.



# IMPLEMENTERS:

Local Governments, SFWMD, Non-Profit Organizations, Academic Institutions, Philanthropic Community



STATE/FEDERAL PARTNERS:

USACE, FDEP

NS-8.2 Contribute to the ongoing implementation of the CERP including land acquisition and updates to the implementation plans (such as the <u>Integrated Delivery Schedule</u>) through the South Florida Ecosystem Restoration Task Force and relevant working groups. Ensure that plans are responsive to input from Tribal nations and other key stakeholders.



### IMPLEMENTERS:

Local Governments, SFWMD, Tribal Governments, Non-Profit Organizations, Academic Institutions



STATE/FEDERAL PARTNERS:

USACE, FDEP

**NS-8.3** Continue to educate key stakeholders about the multiple benefits of the CERP, including benefits to water supply and flood protection.



### IMPLEMENTERS:

Local Governments, SFWMD, Non-Profit Organizations, Academic Institutions



STATE/FEDERAL PARTNERS:

USACE, FDEP

**NS-8.4** Identify opportunities to use passive restoration methods or innovative technologies to reduce the use of fossil fuels in the CERP projects.



IMPLEMENTERS:

SFWMD, Non-Profit Organizations, Academic Institutions



STATE/FEDERAL PARTNERS:

USACE, FDEP

NS-8.5 Study and quantify the coastal storm risk-reduction benefits of aquatic ecosystem restoration projects and analyze the additional benefits, beyond ecosystem restoration, of the RECOVER-mission to evaluate and assess the Southern Coastal Systems region.



IMPLEMENTERS:

SFWMD, Non-Profit Organizations, Academic Institutions



STATE/FEDERAL PARTNERS:

USACE, FDEP

NS-8.6 Provide support to non-CERP projects within the Southeast Florida footprint, including but not limited to: C-111 South Dade Project, Modified Waters Delivery to Everglades National Park (MWD), Tamiami Trail Next Steps Phase 2, Florida Keys National Marine Sanctuary Restoration Blueprint, and the Lake Okeechobee System Operating Manual (LOSOM). Integrate both climate change mitigation and adaptation considerations into these and other regional projects.



# IMPLEMENTERS:

Local Governments, SFWMD, Non-Profit Organizations, Academic Institutions, Philanthropic Community



STATE/FEDERAL PARTNERS:

USACE, FDEP, FDACS



# Coordinate regional wildland fire management

# NS-9

Implement coordinated regional wildland fire management efforts that account for climate change.

# STRATEGIES

NS-9.1 Integrate projected climate impacts on wildland fires into fire management strategies. Fire management practices may need to address increased availability of fuel from increased undergrowth, altered wildfire or prescribed burning seasons and sea level rise.





STATE/FEDERAL PARTNERS: FFS, USFS

**NS-9.2** Provide education on the ecological value of fires and the public safety benefits of prescribed burns.

90

IMPLEMENTERS:

Local Governments, Non-Profits Organizations



STATE/FEDERAL PARTNERS:

FFS, USFS

NS-9.3 Support ecological adaptation measures that facilitate better fire management. Adaptation measures critical to managing fires based on climate impacts include increasing landscape and biological diversity through the use of native species, and maintaining and preserving watersheds.



IMPLEMENTERS:

Local Governments, Private Property Owners, Non-Profit Organizations



STATE/FEDERAL PARTNERS:

FFS, USFS

Recommendation

# Coordinate planning for species adaptation and dispersal

# **NS-10**

Coordinate planning for adaptation corridors, living collections and other approaches to species dispersal and conservation.

# STRATEGIES

NS-10.1 Convene representatives of appropriate agencies, the non-profit community, land trusts, and biodiversity and land conservation programs across Southeast Florida as a regional working group for coordination.



IMPLEMENTERS:

Non-Profit Organizations, Academic Institutions, Local Governments



STATE/FEDERAL PARTNERS:

FDEP, FWC

NS-10.2 Review FWC's State Wildlife Action Plan and other relevant plans to encourage appropriate species dispersal and biodiversity, prioritizing the sites and measures of greatest regional importance, including migratory corridors.

Local Governments,
Non-Profit Organizations,
Academic Institutions



STATE/FEDERAL PARTNERS:

FDEP, FWC

NS-10.3 Engage local communities and businesses such as landscaping companies to help implement coordinated land biodiversity measures through citizen-driven programs, such as the Florida-Friendly Landscaping program and the Florida Yards & Neighborhoods Homeowner program.



IMPLEMENTERS:

Non-Profit Organizations, Academic Institutions, Local Governments, Extension Offices

Recommendation

# Improve early detection and management of invasive species

**NS-11** 

Improve understanding of the potential for novel invasive species and their possible impact given changing climate conditions. Develop early detection, monitoring and management strategies.

STRATEGIES

NS-11.1 In partnership with the University of Florida Institute of Food and Agricultural Sciences, academic institutions and other entities, conduct a predictive assessment of current and potential invasive species, their ranges and potential biodiversity, social and economic impacts based on changing climate conditions.



IMPLEMENTERS:

Academic Institutions, Extension Offices, Local Governments, Non-Profit Organizations



STATE/FEDERAL PARTNERS:

FWC. FDACS

**NS-11.2** Work with the South Florida Ecosystem Restoration Task Force to advance funding, early detection, monitoring and management of invasive species.



IMPLEMENTERS:

Local Governments, Regional Agencies, Non-Profit Organizations, Academic Institutions



STATE/FEDERAL PARTNERS:

FDEP, NOAA, EPA, FWC

Recommendation

# Protect, restore and sustainably manage coastal habitats

# **NS-12**

Protect, restore and ensure the sustainable use and management of interdependent coastal habitats, including coral reefs, seagrasses, mangroves and wetlands to minimize climate change impacts to Florida's coral reefs and fisheries.

STRATEGIES

# NS-12.1 Develop integrated management strategies, programs, policies and regulations to mitigate negative human impacts on coral reefs. These should include but are not limited to:

- GHG emissions reduction
- · Water quality improvements
- Investment in research to identify corals most tolerant of changing marine conditions
- · Responsible boating, snorkeling and diving practices
- Sustainable, low-impact fishing practices
- Reduction of pollution/runoff, pesticides and fertilizers



IMPLEMENTERS:

Non-Profit Organizations, Local Governments, Regional Agencies, Academic Institutions, Private Sector, Water Utilities



STATE/FEDERAL PARTNERS:

FDEP, FWC, NOAA, NPS

# NS-12.2 Support and advance coordinated, science-based marine management and protection through the mosaic of marine protected areas, sanctuaries, aquatic preserves and national and state parks in the region.



IMPLEMENTERS:

Local Governments, Regional Agencies, Non-Profit Organizations, Marine-Dependent Industries, Academic Institutions



STATE/FEDERAL PARTNERS:

FDEP, FWC, NOAA, NPS

**NS-12.3** Improve water quality and habitats such as seagrass and mangroves that support fisheries in order to minimize climate impacts on fisheries.



IMPLEMENTERS:

Local Governments, Regional Agencies



STATE/FEDERAL PARTNERS:

FDEP, FWC, NOAA, NPS

NS-12.4 Develop and implement adaptation plans for the regional ocean economy by convening and coordinating among stakeholders in the fishing and dive industry, marine research/academia, coastal management and federal, state and local governments.



IMPLEMENTERS:

Non-Profit Organizations, Academic Institutions, Local Governments



STATE/FEDERAL PARTNERS:

FDEP, FWC, NOAA, NPS

NS-12.5 Advance coordinated efforts to restore genetically diverse breeding populations of threatened staghorn and elkhorn corals to degraded reefs throughout South Florida. Advance associated research to improve understanding of corals most resilient to increasing temperatures and acidification.



IMPLEMENTERS:

Non-Profit Organizations, Academic Institutions, Counties, Regional Agencies



STATE/FEDERAL PARTNERS:

FDEP, FWC, NOAA, EPA

# Protect and restore freshwater and estuarine wetlands

# NS-13

Protect and restore freshwater and estuarine wetlands, open space buffer areas and connectivity between freshwater and estuarine waters.

# STRATEGIES

NS-13.1 Integrate existing mapping databases from all key agencies to improve access to local wetland maps for planning, regulation and zoning purposes. Existing wetland maps can be accessed through the National Wetland Inventory and federal or state agencies.



OP IMPLEMENTERS:

Local Governments, Non-Profit Organizations, Academic Institutions



STATE/FEDERAL PARTNERS:

FDEP, USFWS, USACE, EPA

Develop and implement a comprehensive regional NS-13.2 strategy to acquire and protect key wetland areas identified through a regional process, with defined goals and a clear articulation of the benefits of protection.



IMPLEMENTERS:

SFWMD, Local Governments, Non-Profit Organizations, Academic Institutions



STATE/FEDERAL PARTNERS:

FDEP, USFWS, USACE, EPA

NS-13.3 Advocate for the development of a formal "wetland" or "conservation" zone designation for all zoning maps that include freshwater wetlands, buffer areas and critical freshwater connective areas. Include protections for ephemeral wetlands, wetlands outside formally protected areas and upland areas that will facilitate long-term ecosystem migration. Identify ecosystem migration areas.



OP IMPLEMENTERS:

Local Governments, Advocacy Organizations, Non-Profit Organizations



STATE/FEDERAL PARTNERS:

FDEP, FWC

NS-13.4 Advocate for the creation of regulations for allowable and prohibited use of critical zoning areas.



IMPLEMENTERS:

Local Governments, Non-Profit Organizations, Academic Institutions. Advocacy Organizations

**NS-13.5** Adopt local incentives and land acquisition programs to protect and conserve wetland zones.



NS-13.6 Acquire perpetual conservation easements or conservation land acquisition for critical wetland zones, including protecting short hydroperiod wetlands that have historically been less protected.



Recommendation

# Implement solutions to beach and dune erosion

**NS-14** 

Develop and implement long-term, sustainable, regional solutions to beach erosion and sediment supply and enhancement of dune systems.

# STRATEGIES

NS-14.1 Align local and regional beach erosion prevention efforts with Florida's Department of Environmental Protection's Strategic Beach Management Plan for the Southeast Atlantic Coast Region and the U.S. Army Corps of Engineers' recommendations in the South Atlantic Coastal Study.





**NS-14.2** Continue to enhance dunes and other coastal nature-based approaches to minimize erosion and coastal damage.





Recommendation

# Protect tree canopy and urban green spaces

**NS-15** 

Maintain, create and/or restore tree canopy and urban green spaces.

STRATEGIES

NS-15.1 Map existing tree canopy (inclusive of socio-economic data overlays), set community tree canopy goals, develop and fund a strategic tree canopy program and monitor changes in canopy over time.



IMPLEMENTERS:

Local Governments, Non-Profit Organizations, Community-Based Organizations



NS-15.2 Protect existing tree canopy through tools available to local governments via comprehensive plans, zoning ordinances, tree ordinances, the development of tree canopy programs, mitigation banks and impact fees. Invest in the enforcement of tree protection regulations.



NS-15.3 Prioritize native tree species in tree planting programs. Identify and invest in salt-tolerant tree species that can withstand hurricanes and provide multiple ecosystem services, such as habitat for other native species. Ensure programs plant trees in the correct locations to ensure long-term viability and storm resilience.



### IMPLEMENTERS:

Local Governments, Non-Profit Organizations, Academic Institutions, Extension Offices

NS-15.4 Prioritize planting efforts in low-income areas and communities of color where the existing tree canopy is disproportionately sparse and heat islands are more severe. Ensure long-term tree maintenance program is developed and funded.



# IMPLEMENTERS:

Local Governments, Non-Profit Organizations, Community-Based Organizations, Academic Institutions, Extension Offices

NS-15.5 Preserve and acquire green spaces in areas of low canopy and areas without access to parks and natural areas, striving to make green space accessible within a ten-minute walk for all residents. Prioritize equity, community participation, addressing areas with health disparities and anti-displacement when developing green spaces.



### IMPLEMENTERS:

Local Governments, Non-Profit Organizations, Community-Based Organizations, Philanthropic Community

# **PUBLIC HEALTH**

GOAL: Advance awareness of, and build collaboration and capacity to address climate-related public health impacts and implement solutions that improve community health outcomes.

The COVID-19 pandemic elevated the importance of health and well-being for communities and had far-reaching repercussions on livelihoods, the economy and our society. Climate change also has profound impacts on the physical and mental health and well-being of individuals, will increasingly exacerbate existing health conditions and, much like the pandemic, will exacerbate current inequities and health disparities. Climate change affects human health by altering exposure to heat waves, floods, droughts and other extreme events. Risk of vector-, food- and waterborne infectious diseases; changes in the quality and safety of air, food and water; and stresses to mental health and well-being are also exacerbated. Moreover, vehicle-related emissions (emissions from tailpipes, brakes and tire wear) result in particulate matter and ozone pollution, which has been shown to have considerable health impacts, including premature death, increased/aggregated asthma, heart attacks, respiratory illness, and preterm birth.

Exposure to and ability to fully recover from climate impacts vary across populations and communities. Those at greatest risk of adverse climate-related health impacts include pregnant women, children, older adults, those with pre-existing health conditions, low-income communities and other under-resourced populations. Low-income and historically excluded populations are less able to bounce back from these events because of a lack of resources and other social determinants of health, which contribute to health disparities and quality-of-life outcomes. The delivery of health services in Southeast Florida is accomplished by a network of providers, including public health departments and various institutions and organizations in the health care sector. Leveraging the diverse expertise of these institutions, community leaders and community voices from across Southeast Florida can advance solutions that promote awareness and build capacity to address climate-related impacts.

Recommendation

# Communicate climate-health risks

# PH-1

Understand and communicate public health risks associated with climate change.

# STRATEGIES

# PH-1.1 Develop and disseminate communications material about the human health risks of climate change, including increased risks for heat illness and pathogenic diseases, vector-borne diseases and floodwater pathogens. Ensure communication materials and methods (traditional and social media) are accessible to a wide range of audiences utilizing age-appropriate, culturally appropriate and accessible language.



Non-Profit Organizations, Community-Based Organizations, Professional/Trade Associations, Health Care Sector, Academic Institutions, School Districts

STATE/FEDERAL PARTNERS: FDOH

PH-1.2 Determine and identify the populations most at risk of increased exposure to indoor heat, mold and mildew and respiratory illnesses by identifying households that are energy insecure, and by working with community-based organizations, academic institutions and other relevant partners.



IMPLEMENTERS:

Community-Based Organizations, Community Action Agencies, Academic Institutions

Recommendation

# Integrate climate-health data into climate plans

PH-2

Integrate available climate and public health science into climate action plans and policies.

- PH-2.1 Utilize tools and resources related to projected climate impacts on public health to assess capabilities to handle projected impacts and to develop communityspecific interventions. Sources for available tools and resources include but are not limited to:
- IMPLEMENTERS: Local Governments, Health Care Sector
  - STATE/FEDERAL PARTNERS: DOH, FEMA, EPA, NOAA
- Centers for Disease Control and Prevention
- National Institutes of Health
- National Institute of Integrated Health, Heat and Information System
- Florida Department of Health
- World Health Organization
- Federal Agencies (Environmental Protection Agency, Federal Emergency Management Agency, National Oceanic and Atmospheric Administration)
- PH-2.2 Engage the local public health workforce in the development of climate-related policies to ensure they consider health.
- IMPLEMENTERS:

Health Care Sector,

Academic Institutions, Local Governments

PH-2.3 Promote awareness of community-wide co-benefits like improved health outcomes and health cost savings associated with the implementation of cross-sector climate resilience policies and programs.



IMPLEMENTERS:

Local Governments, Health Care Sector, Academic Institutions

# Address heat risks to frontline communities

PH-3

Implement heat mitigation and management strategies that reduce extreme heat exposure and prioritize interventions in areas most vulnerable to heat and among populations least able to manage heat risks.

STRATEGIES

PH-3.1 Increase the use of urban tree canopy in addition to other green infrastructure within the urban environment to reduce extreme heat and provide shade. Local governments should engage local communities to avoid unintended consequences of potential tree plantings.



| IMPLEMENTERS:

Local Governments, Community-Based Organizations



STATE/FEDERAL PARTNERS: **FDOT** 



PH-3.2 Assess current public and private emergency utility assistance funds and supplement funds as needed to reduce the risk of indoor heat exposure. Promote and expand programs that reduce long-term need, such as weatherization assistance.



IMPLEMENTERS:

Community Action Agencies



STATE/FEDERAL PARTNERS:

DEO

PH-3.3 Require reflective paving and roofing materials, increased vegetation on and around buildings and building practices that promote passive cooling to reduce the urban heat island effect.



IMPLEMENTERS:

Local Governments



STATE/FEDERAL PARTNERS:

Florida Building Commission

PH-3.4 Adopt policies like frequent breaks and increased water access that protect people who work and play outdoors from extreme heat, especially when compounded with high humidity. Local governments should lead by example through consideration of workplace heat standards and protocols.



IMPLEMENTERS:

Local Governments, Private Employers, School Districts, Organized Sports Leagues



STATE/FEDERAL PARTNERS:

FDOH

PH-3.5 Conduct a county/citywide heat vulnerability analysis with an emphasis on identifying the populations most vulnerable to heat illnesses.



IMPLEMENTERS:

**Local Governments** 

PH-3.6 Revise existing Comprehensive Emergency Management Plans to include an annex on health impacts from a changing climate and ensure it integrates considerations for compounding events that exacerbate extreme heat like power outages. These considerations should also include plans for energy redundancies like backup power for critical areas and facilities.



IMPLEMENTERS:

**Local Governments** 

**PH-3.7** Ensure awareness regarding availability of, and access to, public cooling centers.

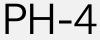


MPLEMENTERS:

**Local Governments** 

Recommendation

# Collect and disseminate climate-related health data



Ensure local health departments collect and disseminate timely, accessible, climate-related health data to inform public health plans and decision-making.

PH-4.1 Advocate for policy changes and specific funding to increase the frequency of climate-related health data collection and dissemination.



### IMPLEMENTERS:

Local Governments, Academic Institutions, Non-Profit Organizations, Health Care Sector, Advocacy Organizations



STATE/FEDERAL PARTNERS:

FDOH, HHS

PH-4.2 Partner with public health departments, academic institutions and community health systems to define the current gap in public health and climate change research and articulate the value of more coordinated, accessible and frequent data collection.



IMPLEMENTERS: Local Governments

PH-4.3 Increase data collection frequency to better inform public and academic climate impact and health research programs. Specifically, advocate for the Florida Department of Health to assess the exposureoutcome association to estimate or quantify the additional burden of health outcomes associated with climate change impacts. Assess the exposureoutcome association that denotes how an increase in exposure affects the health outcome. Since the exposure-outcome associations may vary across different places, use locally available data to the extent practicable to derive quantitative estimates.



IMPLEMENTERS:

Local Governments. Academic Institutions, Non-Profit Organizations, Health Care Sector, Insurance Industry



STATE/FEDERAL PARTNERS:

FDOH

PH-4.4 Partner with the Florida Department of Health to track climate-sensitive stressors (e.g. temperature, humidity, air pollutants) using methods such as real-time sensors placed in various locations and disseminate the results in near real-time or at regular intervals.



OP IMPLEMENTERS:

Local Governments. Health Care Sector. Academic Institutions



STATE/FEDERAL PARTNERS:

FDOH

# **Enhance understanding of climate-health correlations**

Coordinate with health care institutions on health data monitoring systems and tools to evaluate and improve understanding of the potential correlations between emerging and reemerging health conditions, illnesses and diseases, and climate change stressors. Ensure health care professionals are trained on climate-related health impacts.

PH-5.1 Identify the health conditions, illnesses and diseases exacerbated or spread by climate change either directly or indirectly from impacts on air quality, water quality, reduced drainage capacity, and increasing heat and humidity. Identify health data that is currently collected serving as indicators of emerging diseases associated with climate change impacts, and current health data gaps that would support the monitoring of climate change health impacts.



IMPLEMENTERS:

Academic Institutions



STATE/FEDERAL PARTNERS:

**FDOH** 

PH-5.2 Partner with public health experts from the Florida Department of Health, Environmental Health Departments, health care institutions and academic institutions to create a subject matter expert group to advance health mitigation interventions and monitoring of identified indicators of health risks to ensure timely responses.



IMPLEMENTERS:

Local Governments, Health Care Sector, Academic Institutions



STATE/FEDERAL PARTNERS:

FDOH

PH-5.3 Include climate-related health impact education in professional curriculums, including but not limited to high school and vocational school, medical education/ continuing medical education, and medical conferences.



IMPLEMENTERS:

Professional/Trade Associations, Academic Institutions, Certifying and Accrediting Boards

PH-5.4 Evaluate regional assessment tools that tie climate projections to potential future public health risks in order to determine their feasibility. Develop new tools as needed.



IMPLEMENTERS:

Health Care Sector. Academic Institutions. Local Governments

PH-5.5 Identify and address gaps in current data collection and reporting practices (both granular and geographic) to improve health outcome projections regarding the exacerbating effects climate change has on health risks, including:



OP IMPLEMENTERS:

Health Care Sector. Academic Institutions

- Direct impacts: extreme heat, air pollution, extreme weather
- Spread of insect- and vector-borne diseases
- Disruption of water and food supplies, including contaminated water and food, hunger and malnutrition
- Disruption of emotional wellbeing and emotional stress

PH-5.6 Invest in data collection and reporting to fill critical gaps about the exacerbating effects climate change has on existing health risks.



IMPLEMENTERS:

Health Care Sector, Academic Institutions



STATE/FEDERAL PARTNERS:

FDOH





# PH-6

# Improve resilience of health care sector and communities served

Improve the resilience of health care sector facilities and the communities they serve to ensure continuity of care without interruption and to mitigate health and environmental impacts.

# STRATEGIES

# PH-6.1 Conduct and share results of a climate impact assessment with health care facilities' management team to avoid loss of services during disruptions. Collaborate on planning and preparation for shocks and stressors related to climate change.



- PH-6.2 Collaborate with resilience and climate practitioners across local governments, public agencies and the nonprofit sector in order to share information and advance and align activities to increase the resilience of health care facilities.
- Health Care Sector,
  Local Governments,
  Non-Profit Organizations,
  Community-Based Organizations
- PH-6.3 Conduct emergency operation planning in coordination with other health care facilities across the region to ensure redundancy of critical systems and continuity of care.



PH-6.4 Collaborate with community and local government partners and align with existing resilience efforts to advance climate mitigation and adaptation strategies that support patient and community health and build the resilience of health care facilities.



- **PH-6.5** Work with non-profit health care providers to craft their community health needs assessment and access community benefit dollars.
- Health Care Sector,
  Non-Profit Organizations
- PH-6.6 Coordinate climate preparedness planning among health care systems, health care providers, clinicians and medical and allied health care professionals.



# PUBLIC POLICY ADVOCACY

Guide and influence all levels of government to address the climate crisis through relevant policies, programs and legislation.

Urgently addressing the climate crisis requires concerted policy changes across all levels of government. Efforts of local governments in the Compact region to aggressively reduce greenhouse gas (GHG) emissions and build resilience are critical. The 2022 Supreme Court decision in *West Virginia v. Environmental Protection Agency (EPA)*, recognized the EPA's authority to regulate carbon dioxide emissions from the utility sector. However, it limits how far that authority reaches, further cementing the continued importance of sub-national action. That said, the aggressive, urgent and scaled climate action needed to zero out GHG emissions and adapt to unavoidable impacts is not possible without federal and state policy. Federal and state governments can and must do more. They hold greater levels of authority; have access to more significant funding; operate on broader scales and build, operate, and maintain a vast array of critical infrastructure in Southeast Florida. Further, local government action can be hamstrung or limited through pre-emptive, state-level policies that work against critical and regionally shared resilience objectives.

Public policy advocacy is one of the core functions for which the Compact was created. The Compact seeks to influence elected representatives and agency staff at the state and federal levels to advance key legislative issues, budget priorities and regulations important to Southeast Florida's climate priorities. The Compact partners must coordinate their advocacy on climate, energy and resilience issues to amplify the region's voice in Tallahassee and Washington — and influence legislation and programs like the federal Inflation Reduction Act and the state's Resilient Florida Program. The Compact's shared advocacy efforts — whether state or federal, legislative or regulatory — are based on policy documents approved by each Compact county's respective Board of County Commissioners. While individual issues will change from year to year and are reflected in the Compact's annual policy platform documents, the Compact partners remain firmly committed to raising their voices in unison for the benefit of the region and the planet.

# Support government climate policy, legislation and funding

Support — at all levels of government — policy, legislation and funding to reduce greenhouse gas emissions to net zero by 2050 in all sectors, use less energy and water, deploy renewable energy and low-carbon transportation, prepare for and adapt to climate impacts, and build community resilience while incorporating principles of equity and best available science in decision making.

# STRATEGIES

PP-1.1 Integrate the Regional Climate Action Plan (RCAP) objectives in all planning and policies developed by local governments and agencies. Focus efforts on specific recommendations that require a policy or policy process change.



# OP IMPLEMENTERS:

Southeast Florida Regional Climate Change Compact, Local Governments, Regional Agencies

PP-1.2 Advocate for state and federal policy changes and funding that aid local climate work, as outlined in RCAP recommendations. Coordinate and develop regional advocacy through the Compact Policy Knowledge Exchange.



# IMPLEMENTERS:

Southeast Florida Regional Climate Change Compact, Local Governments, Regional Agencies

# Jointly develop and advocate for climate policy positions

Develop joint positions on greenhouse gas emissions reduction, energy and resilience issues. Advocate together as the Compact and with other partners for those positions before state and federal legislatures, regulatory bodies and the executive and judicial branches of government.

STRATEGIES

PP-2.1 Continue developing joint federal and state climate, energy and resilience legislative programs to guide united federal and state advocacy by the Compact and others in the region.



# IMPLEMENTERS:

Southeast Florida Regional Climate Change Compact



PP-2.2 Participate in Florida Public Service Commission proceedings that could significantly affect regional climate interests.



IMPLEMENTERS:

Southeast Florida Regional Climate Change Compact, Local Governments.

PP-2.3 Advocate for incorporation of climate-related policies and programs in state and federal infrastructure funding programs.



OP IMPLEMENTERS:

Southeast Florida Regional Climate Change Compact, Local Governments, Regional Agencies, Advocacy Organizations

PP-2.4 Support continued U.S. participation in global climate accords and continued action to meet national goals under global agreements.



OP IMPLEMENTERS:

Southeast Florida Regional Climate Change Compact, Local Governments

# Prioritize low-carbon, climate-resilient infrastructure

Urge federal, state, regional and local partners to prioritize greenhouse gas emissions reductions and climate adaptation in the planning, construction and operation of local and regional government infrastructure.

STRATEGIES

PP-3.1 Coordinate infrastructure design, siting, construction and operations standards among federal, state, regional and local entities.



IMPLEMENTERS:

Southeast Florida Regional Climate Change Compact, Local Governments, Regional Agencies, SFWMD



STATE/FEDERAL PARTNERS:

**USACE** 

PP-3.2 Engage and partner with the U.S. Army Corps of Engineers, the South Florida Water Management District and other regional partners to advance Compact objectives, especially flood preparedness, mitigation, green infrastructure and an integrated approach to flood preparedness.



OP IMPLEMENTERS:

Southeast Florida Regional Climate Change Compact, Local Governments, SFWMD



STATE/FEDERAL PARTNERS:

USACE

# PP-4

# Partner across sectors to advance climate policies

Work with public-, private-, nonprofit- and/or academic-sector stakeholders to advance policies that reduce greenhouse gas emissions and build resilience to climate impacts.

# STRATEGIES

PP-4.1 Map and identify the landscape of public, private, non-profit and academic institutions currently working on climate and resilience issues in Southeast Florida.



# IMPLEMENTERS:

Southeast Florida Regional Climate Change Compact, Local Governments

PP-4.2 Partner with relevant institutions, including, but not limited to, leagues of cities, business alliances, insurers and community-based organizations in Florida and elsewhere.



# IMPLEMENTERS:

Southeast Florida Regional Climate Change Compact, Local Governments, Community-Based Organizations, Advocacy Organizations, Private Sector

PP-4.3 Facilitate collaborative coalitions to tackle regional challenges that cross sectors and jurisdictions, such as the Business Case for Resilience.



# MPLEMENTERS:

Southeast Florida Regional Climate Change Compact

PP-4.4 Enlist utilities to reduce GHG emissions to net zero by 2050 across all sectors.



# IMPLEMENTERS:

Southeast Florida Regional Climate Change Compact, Electric Utilities, Local Governments, Private Sector. **Advocacy Organizations** 

PP-4.5 Coordinate with other climate-related collaboratives inside and outside of Florida to exchange knowledge and strengthen advocacy efforts.



# IMPLEMENTERS:

Southeast Florida Regional Climate Change Compact

PP-4.6 Engage with, educate and support non-traditional allies with political influence and shared interests (e.g., economic/business groups, faith-based organizations) to make the case for climate action in Tallahassee and Washington D.C., including reducing GHG emissions.



# IMPLEMENTERS:

Southeast Florida Regional Climate Change Compact, Private Sector, Electric Utilities. Faith-Based Organizations



# PP-5

# Coordinate climate policy adoption within the region

Coordinate the development and adoption of local greenhouse gas emissions reduction, adaptation and climate resilience policies among counties, municipalities, school districts and other units of government within the region.

# STRATEGIES

PP-5.1 Share information about effective climate policies and implementation successes among counties, municipalities, school districts and other units of government through platforms like the Regional Climate Action Plan. Develop information. communication tools and materials to aid dissemination, public outreach and advocacy.



### IMPLEMENTERS:

Southeast Florida Regional Climate Change Compact, Non-Profit Organizations

PP-5.2 Adopt regional tools and policy commitments such as the Compact's Regionally Unified Sea Level Rise Projections.



### IMPLEMENTERS:

Local Governments, Regional Agencies

PP-5.3 Report local progress through the Compact Climate Assessment Tool (C-CAT) and other reporting frameworks.



### IMPLEMENTERS:

**Local Governments** 

PP-5.4 Foster collaboration among elected officials and local government staff across jurisdictions regarding climate issues.



# IMPLEMENTERS:

Southeast Florida Regional Climate Change Compact, Local Governments

PP-5.5 Train staff on climate issues.



# OP IMPLEMENTERS:

Southeast Florida Regional Climate Change Compact, Local Governments, Private Sector

PP-5.6 Pursue external funding (state, federal, philanthropic) and technical assistance that supports carbon pollution reduction and climate resilience work across the region.



# IMPLEMENTERS:

Southeast Florida Regional Climate Change Compact, Local Governments. Regional Agencies, School Districts, Non-Profit Organizations, Community-Based Organizations

PP-5.7 Develop processes for regional and/or intergovernmental review, coordination and harmonization of carbon pollution reduction and climate resilience initiatives. such as regional transportation infrastructure, GHG inventories, etc.



# IMPLEMENTERS:

Southeast Florida Regional Climate Change Compact, Regional Agencies, **Local Governments** 





# PP-6

# Integrate equity into climate policies and investments

Integrate equity and environmental justice into climate policies and investments.

# STRATEGIES

PP-6.1 Incorporate/integrate equity principles when developing policies or directing investments. Special attention should be directed to public transportation, energy efficiency, affordable housing, green space, renewable energy, water and wastewater, and solid waste.



# ) IMPLEMENTERS:

Southeast Florida Regional Climate Change Compact, Local Governments, Regional Agencies

PP-6.2 Design policy and infrastructure investment processes that ensure social and economic equity and environmental justice are incorporated from the beginning and through the end.



# IMPLEMENTERS:

Southeast Florida Regional Climate Change Compact, Local Governments, Regional Agencies

**PP-6.3** Avoid and minimize direct and indirect adverse impacts of projects, policies and investments on <u>frontline</u> communities.



### IMPLEMENTERS:

Southeast Florida Regional Climate Change Compact, Local Governments, Regional Agencies

**PP-6.4** Include young people and representatives from frontline communities and intermediary organizations in the policy-making process.



# IMPLEMENTERS:

Southeast Florida Regional Climate Change Compact, Local Governments, Regional Agencies, Community-Based Organizations



# REGIONAL ECONOMIC RESILIENCE GOAL: Strengthen regional economic resilience, integrity and opportunity through the involvement of elected and business leadership, and the advancement of public and private investments that mitigate climate risks and foster innovative solutions.

As climate impacts have become more apparent in Southeast Florida over the past decade, there is growing awareness that regional collaborative efforts must expand to include a greater degree of partnership between governments and the private sector to protect the region's economy. Proactive efforts to address climate change — both in building resilience and reducing emissions — represent specific economic development opportunities for the region, while also serving to preserve and enhance existing businesses and industries critical to a diverse economic base. Protecting and expanding regional prosperity is an equal to and integrated goal with protecting natural resources, infrastructure and quality of life for all who live, work and play in Southeast Florida. Efforts to address climate change and advance resilience present a significant opportunity to build a diverse regional economy that works for everyone. Through intentional workforce development strategies, we can prepare our economy for the creation of new green jobs and springboard the region as a leader in the climate tech space.

It is incumbent upon local governments, the private sector and the economic development community to work together to seize the opportunity presented by this economic transformation and to advance strategies that bolster the regional economy's resilience in the face of increasing climate-related shocks and stressors. Pooling shared expertise to continue to build the business case for resilience investments across Southeast Florida, and advocating collectively for appropriate investments in the region by state and federal governments are critical near-term efforts toward this aim.

Recommendation

# Establish a regional economic resilience marketing strategy

# ER-1

Establish a regional economic resilience marketing strategy.

STRATEGIES

ER-1.1 Establish a partnership among business, government and community leadership to support and deliver a coordinated marketing strategy designed to educate and engage the entire community on climate challenges and regional needs as a matter of responsibility, and as an economic imperative and opportunity.



IMPLEMENTERS:

Private Sector, Economic Development Organizations, Counties

Recommendation

# Advance resilience standards and infrastructure improvements

# ER-2

Advance regional resilience standards and infrastructure improvements.

STRATEGIES

ER-2.1 Coordinate with municipal, county and regional agencies and governments to identify and prioritize critical infrastructure assets, systems and climate resilience needs in order to align planning and investments that address compound future conditions flood risks.



IMPLEMENTERS:

Local Governments, Regional Planning Councils, Regional Agencies, Private Sector, SFWMD

ER-2.2 Utilize future conditions scenarios to guide planning and investments in new and upgraded infrastructure integral to the protection and resilience of critical assets, especially water management operations relating to water, wastewater, stormwater and flood control systems.



IMPLEMENTERS:

Local Governments, SFWMD, Water Utilities, Drainage and Water Control Districts, FDOT



STATE/FEDERAL PARTNERS:

**FDOT** 

ER-2.3 Deliver economic security and prosperity, and aid the region's competitive position for infrastructure funding through the use of the Regional Climate Action Plan as a shared climate resilience strategy, enhanced by regionally coordinated vulnerability assessments and action plans for project implementation.



IMPLEMENTERS:

Local Governments, Private Sector



ER-2.4 Actively pursue, monitor, verify and promote pilot projects showcasing innovation that serve as resilience models for regional replication, inclusive of materials, design, technology, funding, partnerships and implementation.



IMPLEMENTERS:

Local Governments, Private Sector, Economic Development Organizations, Academic Institutions, Regional Planning Councils

**ER-2.5** Encourage and enable the public and private sectors and the philanthropic community to embrace climate solutions with a focus on priority regional resilience strategies and innovation, including but not limited to smart grids, clean and renewable energy infrastructure, resilience hubs and water management strategies.



IMPLEMENTERS:

Local Governments, Private Sector, Regional Planning Councils, Academic Institutions, Philanthropic Community

# Engage state and federal agencies in flood risk reduction

# ER-3

Engage state and federal agencies in flood risk reduction.

STRATEGIES

ER-3.1 Leverage the Southeast Florida Business Case for Resilience in bolstered partnerships, studies, projects, authorizations and funding to address flood risk, and advance regionally significant projects affecting critical assets, regional resources, public and private property and economics of the region.



IMPLEMENTERS:

Counties, SFWMD, Private Sector, Economic **Development Organizations** 



STATE/FEDERAL PARTNERS:

USACE

ER-3.2 Intensify the regional request by business and elected leadership for the federal government, the U.S. Army Corps of Engineers, the State of Florida and the South Florida Water Management District to accelerate targeted and comprehensive studies of the Central and Southern Florida Flood Control System for flood risk management strategies under current and future conditions.



IMPLEMENTERS:

Local Governments, **Economic Development** Organizations, Regional Planning Councils, Private Sector

ER-3.3 Directly engage the U.S. Army Corps of Engineers on a broader array of coastal storm risk-reduction strategies, inclusive of storm surge, shoreline protection, inland flood risk management and locally-preferred solutions.



IMPLEMENTERS:

Local Governments, Private Sector, Economic Development Organizations, Regional Planning Councils



STATE/FEDERAL PARTNERS: **USACE** 

### STRATEGIES

ER-4.1 Coordinate with the South Florida and Treasure Coast regional planning councils in the development of the region's Comprehensive Economic Development Strategies (CEDS) to increase focus on regional climate resilience and priority adaptation needs. The CEDS, developed by the councils with input and direction from regional stakeholders, are prepared for the U.S. Department of Commerce Economic Development Administration to guide regional economic activity and attract critical investment to the seven-county Southeast Florida region.



# OP IMPLEMENTERS:

Local Governments, Regional Planning Councils, Regional Transportation Agencies, Economic Development Organizations, **Academic Institutions** 

ER-4.2 Create a regional economic development plan focused on economic resilience and organized investment in regionally significant assets and economic clusters, inclusive of small business economic sustainability, diversifying the economy and equitable futures.



### IMPLEMENTERS:

Regional Planning Councils, Counties, Economic **Development Organizations** 

**ER-4.3** Work with key economic and industry clusters to develop job training programs for green jobs and those focused on emerging industries in the climate solutions arena. Partner with academic institutions to support the identification, research and development of emerging industries for the future, potentially through the creation of a 'National Center for Climate Resilience' in Southeast Florida.



### IMPLEMENTERS:

Private Sector, Economic Development Organizations, Academic Institutions

# Increase understanding of climate impacts on affordable housing

FR-5

Improve understanding of the compounding role of climate change and sea level rise in the affordable housing crisis in the region. Identify opportunities for integrated solutions that center equity, prevent displacement and bolster economic development. ER-5.1 Work with community groups to fund and commission a credible third-party study assessing the potential risk and extent of population displacement and adverse economic impact, as a function of housing pressures and predicted compound impacts of climate change. Identify possible solutions via adaptation practices and resilience policies.



### IMPLEMENTERS:

Counties. Housing Agencies, Academic Institutions, Non-Profit Organizations, Community-Based Organizations, **Economic Development** Organizations

# Facilitate equitable resilience investments

# ER-6

Identify diverse funding, financing institutions and strategies that facilitate equitable resilience investments.

### STRATEGIES

ER-6.1 Identify, pursue and establish funding strategies, including foreign and green investments, needed at the regional and local scale to ensure organized and timely investments that support the rapid transition to a low-carbon economy. Implement infrastructure improvements that safeguard the public, the region's diverse communities and shared economies in the face of sea level rise and other climate impacts.



### IMPLEMENTERS:

Counties, Economic Development Organizations, Private Sector

ER-6.2 Expand economic analyses in partnership with academic institutions, private sector and non-profit organizations to quantify and value the impact of resilience investments, including adaptation and transformations supporting a low-carbon future.



### IMPLEMENTERS:

Counties, Private Sector, Academic Institutions. Non-Profit Organizations

ER-6.3 Ensure funding strategies are all-inclusive and equally account for the needs of under-resourced communities to deliver an equitable distribution of infrastructure investments across the region.



# OP IMPLEMENTERS:

**Local Governments** 

**ER-6.4** Ensure investment in small, locally-owned businesses when employing emergency services funding.



### IMPLEMENTERS:

Counties, Private Sector, **Economic Development** Organizations

**ER-6.5** Engage financial institutions to bolster investments in climate resilience and adaptation, prioritizing underresourced communities.



IMPLEMENTERS:

Counties





# Advocate for risk management strategies

# ER-7

Advocate for effective and affordable risk management strategies.

### STRATEGIES

ER-7.1 Assume a prominent role in advocacy pertaining to the affordability, access, coverage and overall reform of hazard and wind-storm insurance offered within and by the State of Florida.



IMPLEMENTERS:

Local Governments, Private Sector

ER-7.2 Advocate regionally for the long-term affordability and sustainability of flood insurance coverage, ensuring the National Flood Insurance Program (NFIP) and private insurers properly credit communities and individual policyholders for resilience investments.



IMPLEMENTERS:

Local Governments, Advocacy Organizations

ER-7.3 Encourage maximum participation in the FEMA's Community Rating Systems (CRS) program and broaden the education of homeowners and businesses on floodproofing, elevation of structures, on-site water management and open space for water storage.



IMPLEMENTERS:

Local Governments

Recommendation

### Serve as a model for national climate resilience

# ER-8

Serve as a model for national climate resilience.

STRATEGIES

ER-8.1 Establish Southeast Florida as the epicenter of climate resilience by recruiting, attracting and developing economic opportunities supported by service providers, new climate technology, and innovative and expansive financing to further a low-carbon economy, a resilient future and related sectors. Such a model advances holistic regional resilience strategies that promote widely integrated, accessible, and affordable clean energy and other low-carbon solutions; resilient community design and infrastructure improvements; and local economic development.



IMPLEMENTERS:

Economic Development Organizations, Private Sector, Counties **ER-8.2** Serve as an international mecca for climate resilience and innovation by engaging globally to foster new partnerships, finance strategies, materials, technologies and design solutions.



**ER-8.3** Incentivize and solicit enhancements and upgrades to current infrastructure as well as deployment of new systems and technology demonstrations as part of pilot projects, especially those providing environmental enhancements, or modeling net zero and other closedloop systems.



# Pursue decarbonization to maintain regional economic competitiveness

ER-9

Pursue decarbonization to maintain regional economic competitiveness.

### STRATEGIES

ER-9.1 Advance the regional transition to a decarbonized economy with a focus on energy efficiency and affordable, resilient clean energy for buildings, industry, agriculture and transportation to ensure ongoing economic competitiveness.



IMPLEMENTERS:

Local Governments, Private Sector, Regional Transportation Agencies, Electric Utilities, Water Utilities

ER-9.2 Support innovation and energy justice in the development of regional markets for energy efficiency and clean energy deployment that strengthens local job and business creation.



IMPLEMENTERS:

Private Sector, Economic Development Organizations, Academic Institutions, Community-Based Organizations, Local Governments



# RISK REDUCTION AND EMERGENCY MANAGEMENT

GOAL: Prepare Southeast Florida for climate shocks and stressors by coordinating interdisciplinary risk-reduction planning and action with emergency management planning.

Hurricanes — historically the most prevalent extreme weather event in the region — punctuate the modern history of Southeast Florida's settlement and development and have shaped the region into what it is today. As a result, Southeast Florida has become a leader in emergency response. While the region has expertise to draw on, augmented challenges brought by climate change require enhanced and novel risk-reduction strategies and pre-disaster planning efforts.

Climate change will continue to expose the region to more frequent and severe weather events. Future hurricanes will likely deliver greater amounts of precipitation with more intense winds, and storm surge will be exacerbated by rising seas. The region will experience greater extremes in drought, intense rainfall events and inland and coastal flooding. The impacts of sea level rise will place further stress on systems, infrastructure and service delivery, exacerbating and compounding the flood impacts from rainfall, storms and high groundwater levels. The minor flooding experienced today will become major flooding in the future, with more places subject to recurring flooding. The serious consequences of extreme heat and humidity have also more recently come into greater focus with average temperatures expected to increase, creating the potential for longer and hotter heatwaves. Taken together, changing climate conditions will not only intensify existing acute shocks and emergency situations, but will also continue to compound long-term and chronic stressors.

Integrating efforts to increase <u>climate resilience</u> with emergency management planning provides a structure and opportunity to enhance communication and training, and connect planning and action. Beyond the critical role of emergency management operations, preserving the social, physical and economic health of the region requires that the region advance strategies, policies and strategic investments in projects, programs and infrastructure that will reduce risk. Holistic resilience depends on reducing risk at both the individual and community levels. Such efforts and investments must consider that different communities face different levels of exposure, vulnerability and adaptive capacity across climate hazards.

RR-1

# Identify climate risks to communities, built/physical environment and infrastructure

Identify the risk to communities, the built and physical environment and infrastructure from the impacts of climate change — including sea level rise, storm surge, rainfall, groundwater levels, saltwater intrusion and extreme heat.

### STRATEGIES

RR-1.1 Perform local climate change and sea level rise vulnerability analyses, consistent at a minimum with section 380.093, Florida Statutes, to identify and quantify risk under various climate change scenarios.





STATE/FEDERAL PARTNERS:

FDEM, FEMA, NOAA

RR-1.2 Use the best available data, models and resources, including adopting the Compact's Regionally Unified Sea Level Rise Projection, and trusted tools developed by academic institutions and government agencies to inform planning, prioritizing and annual funding.



OP IMPLEMENTERS:

Local Governments, Regional Agencies, Health Care Sector, School Districts

RR-2

# Integrate climate risks into hazard mitigation and emergency planning

Integrate climate risks into hazard mitigation planning, emergency planning, evacuation training and exercises.

### STRATEGIES

RR-2.1 Identify all climate-related hazards, including but not limited to storm surge, flooding and extreme heat that could require evacuation, or could further exacerbate other types of hazards addressed in comprehensive emergency response plans.



Local Governments



**RR-2.2** Develop climate risk scenarios that require evacuation planning by partnering with the community to identify local factors, including geographic and social aspects of vulnerability.



RR-2.3 Integrate climate vulnerability analyses into local mitigation strategies, hazard mitigation plans, post-disaster redevelopment plans, threat and hazard identification and risk assessment tools.



**RR-2.4** Broaden the scope, impact of projects and participation in the development of hazard mitigation plans with a focus on climate risk.



Recommendation

### Advance infrastructure investments to reduce risk

RR-3

Advance regionally coordinated, holistic infrastructure investments to reduce risk and enhance community resilience, inclusive of flood mitigation, water and sewer upgrades, and other climate adaptation strategies such as nature-based infrastructure and urban design considerations like mobility and shade.

STRATEGIES

RR-3.1 Create a structure for cities, counties and agencies to work together on multi-jurisdictional adaptation projects in order to improve the cost-effectiveness and impact of shared investments.



IMPLEMENTERS:

Southeast Florida Regional Climate Change Compact, Local Governments, Regional Agencies, Regional Planning Councils, SFWMD



STATE/FEDERAL PARTNERS:

FDOT, USACE

RR-3.2 Leverage available pre-disaster funding from FEMA's Flood Mitigation Assistance (FMA), Building Resilient Infrastructure and Communities (BRIC) and HUD's Community Development Block Grant Mitigation Funds (CDBG-MIT) for financing, planning and prioritizing longer-term solutions and investments to reduce risk.



IMPLEMENTERS:

Local Governments, SFWMD



# Advocate for solvency and affordability of insurance

RR-4

Engage in opportunities to ensure solvency and affordability of insurance for Floridians.

### STRATEGIES

**RR-4.1** Communicate climate-related risk-reduction efforts to financial institutions, rating agencies and insurers.



IMPLEMENTERS:

Southeast Florida Regional Climate Change Compact, Local Governments, Advocacy Organizations

**RR-4.2** Advocate for windstorm and flood insurance coverage that reflects risk-reduction investments and affordability concerns.



IMPLEMENTERS:

Southeast Florida Regional Climate Change Compact, Local Governments, Advocacy Organizations

**RR-4.3** Routinely update insurance coverage options and examine whether innovative changes in the industry can improve recovery.



IMPLEMENTERS:

Local Governments

Recommendation

# Prioritize investments in transportation infrastructure

RR-5

Prioritize transportation infrastructure for resilience investments, particularly evacuation routes.

STRATEGIES

RR-5.1 Identify vulnerable roadways and bridges using tools such as the <u>University of Florida Sea Level Scenario Sketch Planning Tool</u>.



IMPLEMENTERS:

Regional Transportation Agencies, Local Governments



STATE/FEDERAL PARTNERS:

**FDOT** 

RR-5.2 Determine the current resilience of evacuation routes by mapping them against projected climate impacts, including sea level rise and king tides.



IMPLEMENTERS:

Regional Transportation Agencies, Local Governments



STATE/FEDERAL PARTNERS:

FDOT

**RR-5.3** Integrate climate adaptation into the standards for designing transportation infrastructure.

Regional Transportation
Agencies,
Local Governments



STATE/FEDERAL PARTNERS:

**FDOT** 

**RR-5.4** Provide the Florida Department of Transportation with information on localized flooding and sea level rise impacts.



IMPLEMENTERS:

Local Governments, Regional Agencies



STATE/FEDERAL PARTNERS:

FDOT

Plan for and incorporate increased use of electric vehicles to provide necessary infrastructure along evacuation routes, such as charging stations.
 Consider deployable/mobile charging stations along evacuation routes.



IMPLEMENTERS:

Local Governments, Regional Transportation Agencies



STATE/FEDERAL PARTNERS:

FDOT, FDACS, FDEM

Recommendation

# Strengthen regulations to reduce risk

RR-6

Strengthen local and state regulations as appropriate to reduce risk and facilitate incremental adaptation requirements, such as but not limited to construction higher than Base Flood Elevation (BFE), higher ceiling height, increased permeability, onsite stormwater retention and higher seawall standards.

### STRATEGIES

RR-6.1 Convene a panel of regional representatives from local government, and the planning, design and construction sectors to create a list of adaptation options for local codes and land use regulations.



IMPLEMENTERS:

Southeast Florida Regional Climate Change Compact, Local Governments

RR-6.2 Develop and adopt recommendations specific to Southeast Florida counties to strengthen the code and the built environment, particularly in regard to flooding hazards.



IMPLEMENTERS:

Professional/Trade Associations, Counties

**RR-6.3** Develop resilience and retrofit guidelines and create municipal pilot projects.



IMPLEMENTERS:

Local Governments



RR-7

# Promote existing risk mitigation policies and programs

Promote and leverage existing policies and programs designed to reduce flood risks and economic losses.

### STRATEGIES

RR-7.1 Promote programs that can provide resources such as local mitigation strategy activities and the FEMA National Flood Insurance Program Community Rating System (CRS).



**RR-7.2** Develop and provide community resources and tools for private property adaptation and flood mitigation.



IMPLEMENTERS:

Local Governments, Southeast Florida Regional Climate Change Compact



# Utilize distributed renewable energy for disaster recovery

RR-8

Increase long-term community resilience and disaster recovery through distributed renewable energy and battery storage systems.

### STRATEGIES

**RR-8.1** Provide electric power backup through distributed solar, battery storage, microgrids and other techniques of distributed production and storage.



RR-8.2 Prioritize the development of redundant, resilient energy systems at emergency command centers, shelters, senior living centers and multifamily affordable housing units.



IMPLEMENTERS:

Local Governments, Electric Utilities, Academic Institutions, Private Sector, Housing Agencies



**RR-9** 

# Communicate climate risks and emergency information

Communicate climate risks and provide timely and coordinated emergency messaging.

STRATEGIES

RR-9.1 Utilize existing communications when possible and strive for consistent messaging.



IMPLEMENTERS:

Local Governments

RR-9.2 Increase awareness and accessibility of information on foreseeable risks communities face. Communicate and share data on flood risks posed by storm surge, sea level rise, king tide, high tide flooding, extreme heat and other compounding risks provided by trusted organizations like the National Weather Service and FEMA.



IMPLEMENTERS:

Local Governments, Southeast Florida Regional Climate Change Compact

RR-9.3 Communicate risks in an accessible way. Create materials in different languages, including American Sign Language, and disseminate these materials through traditional media, social media and the arts as appropriate to the community.



IMPLEMENTERS:

Local Governments, Non-Profit Organizations, Community-Based Organizations, Arts and Cultural Organizations

**RR-9.4** Determine the most locally relevant communications strategies and channels. Align with public emergency messaging and existing government notification systems to ensure redundant lines of communication. Use effective communication strategies, such as social media, multi-platform emergency alert systems and existing government notification systems.



IMPLEMENTERS:

**Local Governments** 

RR-9.5 Utilize non-internet public communication alternatives due to power outages, such as community boards in public spaces.



IMPLEMENTERS:

Local Governments

RR-9.6 Fortify and build the resilience of communications. telecommunications and network infrastructure to ensure timely post-disaster response.



IMPLEMENTERS:

Private Sector



# Develop post-disaster redevelopment plans

# RR-10 Create

Create pre-disaster plans for post-disaster recovery.

### STRATEGIES

RR-10.1 Create a pre-disaster plan that includes neighborhoods, businesses and government for accelerated recovery and resilience. These strategic plans should cover critical infrastructure systems, land use, housing, economic development and public health and should explicitly be developed with engagement from staff across various local government functions.



IMPLEMENTERS:

Counties

**RR-10.2** Ensure that post-disaster redevelopment plans prioritize resilience and equity objectives. Consider using predisaster recovery plans to deliver relocation strategies for vulnerable locations.



**RR-10.3** Expand pre-disaster planning to deepen engagement with the business community, economic development organizations and <u>frontline communities</u>.



IMPLEMENTERS:

Counties, Private Sector, Health Care Sector, Electric Utilities

**RR-10.4** Develop an Asset Management Plan to determine and inventory pre-disaster conditions of critical infrastructure in order to expedite disaster assessments and the reimbursement process for disaster funding.



IMPLEMENTERS:

Local Governments

Recommendation

# Provide small business recovery resources

RR-11

Work with business associations, such as Chambers of Commerce, to host trainings and provide resources for individual small business recovery.

STRATEGIES

**RR-11.1** Share or develop regional tools and templates for preparing business recovery plans.



OP IMPLEMENTERS:

Local Governments, Economic Development Organizations, Southeast Florida Regional Climate Change Compact



**RR-11.2** Develop education sessions for small-business, and resident adaptation and recovery plans.



Recommendation

RR-12

# Train local government staff on disaster preparedness

Conduct disaster planning, preparedness, response and recovery training for city and county staff.

STRATEGIES

RR-12.1 Identify existing disaster preparedness, response and recovery training programs for local government staff.

Assess the content and outcome of different training programs, and provide guidance for municipal and county governments to select an effective training program for the local context.



RR-12.2 Include climate risk training as part of emergency management training, inclusive of staff and elected officials. Training should advance understanding of interdependencies and cascading impacts across systems in an emergency management situation.



RR-12.3 Ensure that all local governments have contingency contracting mechanisms in place to facilitate the use of external resources to support their pre-, during, and after-disaster management requirements.



Recommendation

# Engage with frontline communities to inform planning

**RR-13** 

Connect and build trust with frontline communities to help inform emergency management and pre-disaster planning.

RR-13.1 Build sustained relationships with, and include members from community-based organizations that have trusted relationships with frontline communities in emergency management decision-making processes, pre-disaster planning and recovery processes.



Local Governments

RR-13.2 Partner and engage through programs such as the Community Emergency Response Team, AmeriCorps, as well as other local groups, including faith-based organizations.



IMPLEMENTERS:

**Local Governments** 

RR-13.3 Utilize Resilience Hubs year round and for pre- and post-disaster community resources.



Local Governments

RR-14

# Identify low-income populations in "communities at risk"

Ensure the emergency management definition of "communities at risk" includes economically vulnerable people.

STRATEGIES

**RR-14.1** Use the best available data and tools, such as but not limited to the Social Vulnerability Index (SVI) to develop a "communities-at-risk" map of LMI and frontline populations, using census data as well as local knowledge.



IMPLEMENTERS: Local Governments

RR-14.2 Create programs to address the specific needs of frontline populations in order to reduce risks to these communities during an emergency and aid in their equitable recovery post-disaster. Provide support for pre-development activities and pre-disaster mitigation strategies that will help affordable housing owners

reduce their material risk to climate hazards.



IMPLEMENTERS: Local Governments





# Strengthen inter- and intra-governmental coordination

Strengthen inter- and intra-governmental communication, coordination and alignment, with a specific focus on emergency management and chief resilience officer roles to respond to shocks and bolster long-term plans.

STRATEGIES

RR-15.1 Understand and communicate the roles of emergency management staff and chief resilience officers.

Integrate emergency management into overall community resilience initiatives and vice versa.



**RR-15.2** Coordinate and communicate emergency response and disaster recovery planning across jurisdictions.







A sustainable community is one that seeks a better quality of life for all community members, minimizing physical and socio-economic risks related to climate change, while increasing adaptive capacity at the individual and community scales, and ensuring that human, natural and financial capital can meet both current and future needs. Such a community reduces carbon emissions and leverages the protective qualities of natural systems by adopting compact, efficient land use and (re) development patterns.

Meeting this vision requires a fundamental transformation in how we plan and invest in our communities, including where and how we develop, how we move from place to place, and how we manage land and resources. Local governments' comprehensive planning, zoning and regulations are critical tools in the toolbox that set a vision and drive change toward more resilient, prosperous, convenient, equitable, healthy and attractive communities for present and future generations.

The recommendations in this chapter are related to comprehensive planning and the myriad of approaches that should be employed by planners to increase adaptive capacity. These range from the incorporation of resilience objectives and future climate conditions scenarios, to the designation and implementation of localized planning efforts that direct technical assistance and funding opportunities to areas especially vulnerable to sea level rise and associated coastal flooding.

This section also provides recommendations to promote effective engagement of the multiple public- and private-sector entities involved in the provision and maintenance of transportation infrastructure and the delivery of transportation services in the region for climate adaptation and mitigation. Currently, the transportation sector contributes approximately 48% of the region's greenhouse gas (GHG) emissions. The strategies outlined — such as reducing vehicle miles traveled by shifting trips taken from autos to walking, biking or public transportation — will work to reduce emissions and realize the cross-cutting benefits of more livable and desirable communities in the region.

Regionally coordinated multimodal transportation planning efforts between transportation and planning entities rely on data sharing and analyses, including studies and tools identifying vulnerable and/or at-risk transportation infrastructure and performance metrics. Local and regional planning and decision-making processes must ensure a complementary approach to developing and maintaining a system of land use and transportation that is more resilient, while also reducing vehicle miles traveled, providing more transportation choices and dealing with future uncertainty.

### Recommendations

Recommendation

# Incorporate resilience and sustainability objectives in plans

ST-1

Incorporate resilience and sustainability objectives, inclusive of the Southeast Florida Regionally Unified Sea Level Rise Projections in city, county and regional agency comprehensive plans, transportation and other infrastructure plans, and capital improvement plans.

STRATEGIES

ST-1.1

Review local government comprehensive plans and transportation, infrastructure and capital improvement plans to determine gaps in planning for projected sea level rise in Southeast Florida and ensure resilience objectives are incorporated. Identify opportunities to maximize intergovernmental and interagency coordination on utilization of the Southeast Florida Regionally Unified Sea Level Rise Projections.



IMPLEMENTERS:

Local Governments, Regional Planning Councils

ST-1.2 Update local government and regional plans as needed to incorporate periodic updates to the Southeast Florida Regionally Unified Sea Level Rise Projections and account for ongoing advances in scientific knowledge and modeling.



OP IMPLEMENTERS:

Local Governments, Regional Planning Councils, Regional Agencies



### STRATEGIES

ST-2.1 Develop sea level rise scenario maps and updated storm surge maps, based on the Compact's Regionally Unified Sea Level Rise Projections and the National Oceanic and Atmospheric Administration's (NOAA) Sea, Lake and Overland Surges from Hurricanes (SLOSH) model, to be included in appropriate local and regional planning documents.



**ST-2.2** Use locally produced maps to guide municipal and county government climate adaptation planning efforts related to:



- The built environment
- Transportation infrastructure and services
- Historic and archaeological resources
- Water management systems and public infrastructure
- Natural resources

ST-2.3 Continue to update maps in local and regional plans as more data becomes available and scientific projections are refined. Local governments, agencies and organizations should use best available data and tools for land use and other planning.



Recommendation

Use vulnerability assessments to designate resilience priorities

ST-3

Use vulnerability and risk assessment analyses and tools to designate <u>Adaptation</u> <u>Action Areas (AAAs)</u> or similar designation, and identify priorities for resilience investments.



IMPLEMENTERS:

Local Governments, Regional Planning Councils, Academic Institutions

ST-3.2 Use local government authority to designate or otherwise recognize AAAs or similar designation to identify areas deemed most vulnerable to sea level rise and other climate change impacts (including, but not limited to, extreme high tides, heavy local rain events, and storm surge), and prioritize funding and adaptation planning. Such areas may include:



IMPLEMENTERS:

Local Governments

- · Areas below, at, or near mean higher high water
- Areas with a hydrological connection to coastal waters
- Areas designated as evacuation zones for storm surge
- Other areas impacted by climate-related drainage and/or flood control issues

ST-3.3 Document, inventory and share data sources, thresholds, criteria and models to encourage the use of common approaches to vulnerability and risk assessments and, ultimately, the development and implementation of adaptation strategies that will be complementary across jurisdictions and infrastructure types and result in a cohesive, resilient built and natural environment.



IMPLEMENTERS:

Local Governments, Regional Agencies, Regional Planning Councils

Recommendation

# Develop and coordinate localized adaptation strategies

ST-4

Develop localized adaptation strategies for areas of greatest climate-related vulnerability in collaboration with appropriate agencies and jurisdictions to foster multi-jurisdictional solutions and maximize co-benefits.

ST-4.1 Develop policies, capital plans and a specific pipeline of projects that address climate-related vulnerabilities, including those designated via <a href="Adaptation Action">Adaptation Action</a>
Areas (AAAs).



- ST-4.2 Identify locations within AAAs or similarly vulnerable areas where focused infrastructure improvements, new infrastructure, modified land use and/or development practices could reduce vulnerability and/or improve community resilience.
- IMPLEMENTERS:
  Local Governments
- ST-4.3 Coordinate regionally across municipalities and county planning authorities to develop projects and funding proposals seeking prioritized funding for identified infrastructure needs and specific adaptation improvements required in AAAs or other related adaptation planning areas.
- Local Governments,
  Regional Planning Councils,
  Regional Transportation
  Agencies
- ST-4.4 Identify populations and communities that are most vulnerable or of special concern within AAAs and similarly vulnerable areas to ensure proper consideration of individual needs and resources as part of local and regional planning activities.
- Local Governments,
  Regional Planning Councils
- ST-4.5 Utilize technical workshops and collaborative design charrettes to help develop adaptation strategies, including those focused on living with the water. Include case studies of green (e.g., natural stormwater retention) and gray (e.g., road elevation) solutions that provide information on planning, design, construction and communication experiences.



Recommendation

# Designate conservation areas as a priority-setting tool

ST-5

Designate conservation areas and growth areas as a priority-setting tool for areas vulnerable to climate change impacts, and to maximize benefits to natural systems while guiding people and commerce to less vulnerable places in the region.



ST-5.1 Designate or otherwise recognize conservation areas in local government comprehensive plans and post-disaster redevelopment plans to identify undeveloped areas vulnerable to climate change impacts. These undeveloped areas should be assessed and prioritized to maximize the benefits of natural systems, including:



- Environmental restoration
- Dune restoration
- · Beach restoration
- Sustainable agriculture
- Natural resource conservation
- · Recreational open space
- Stormwater retention areas
- **ST-5.2** Prioritize land acquisition in areas identified for conservation. This land could also be protected or acquired through mitigation or <u>transfer of development</u> rights initiatives.





ST-5.3 Designate or otherwise recognize areas in local government comprehensive plans and post-disaster redevelopment plans where growth is encouraged due to higher elevation, the lack of adverse impacts to important natural areas, and the presence of existing infrastructure, such as transportation, water and sewer infrastructure. Growth areas should be developed as fully integrated developments that do not create the need for infrastructure that is not otherwise met by the development plan.



Recommendation

Leverage unused/underutilized properties for resilience objectives

ST-6

Develop an approach for utilizing unused or underutilized properties to advance resilience goals.



ST-6.1 Conduct an assessment of existing unused or underutilized properties (e.g., parking garages) and their specific land characteristics.



ST-6.2 Design and prioritize resilience and adaptation projects for unused or underutilized properties based on the specific characteristics and capacity of each property. Potential uses of unused or underutilized properties could include:



IMPLEMENTERS: Regional Agencies

- Stormwater flow and storage
- Green/open space or urban parks
- Emergency shelters
- Ecosystem restoration or enhancement
- Solar energy generation

# Ensure equitable policy, infrastructure and service delivery

ST-7

Ensure beneficial social equity outcomes in considering the impacts of land use policy, public infrastructure and public service decisions on frontline populations.

### STRATEGIES

ST-7.1 Identify the factors that can impact social and economic equity locally. Implement policies that result in building/maintaining infrastructure and provision of services needed to meet critical needs, including:



### IMPLEMENTERS:

Local Governments, Regional Agencies, Electric Utilities, Water Utilities, Non-Profit Organizations

- Public transportation
- Energy efficiency
- Affordable housing
- Green space
- Availability of social services
- Draw on recent and relevant social vulnerability data ST-7.2 in all planning processes.



### IMPLEMENTERS:

Local Governments, Regional Planning Councils, Regional Agencies

ST-7.3 Include members of frontline communities and intermediary organizations in the policy-making process.



### IMPLEMENTERS:

Local Governments, Regional Agencies





# ST-8

# Reduce risk through plans, building codes and development regulations

Reduce risk and economic losses associated with sea level rise and flooding through the implementation of local government comprehensive plans, post-disaster redevelopment plans, building codes and land development regulations.

### STRATEGIES

- ST-8.1 Incorporate strategies into local government comprehensive plans and post-disaster redevelopment plans to discourage new development or post-disaster redevelopment in climate-vulnerable areas in order to reduce future risk and economic losses associated with persistent and/or acute flooding which may
  - include, as appropriate, the following:
  - Prohibition on increased density/intensityReduce densities/intensities
  - Transfer of development rights
  - Targeted buyouts
- ST-8.2 Work with the appropriate local, regional and state authorities to revise building codes and land development regulations to require vulnerability reduction measures (e.g. additional hardening, higher floor elevations and the incorporation of natural infrastructure) for increased resilience of all new construction, redevelopment and infrastructure.



IMPLEMENTERS:
Local Governments



ST-8.3 Avoid placing critical facilities in areas vulnerable to climate-related hazards. Prioritize protection and hardening of critical facilities already located in such areas and pursue relocation as appropriate.



Recommendation

# Adopt green building standards

ST-9

Adopt green building standards to guide decision making and development. Require and/or incentivize better locations, design and construction of residential, commercial and mixed-use developments and redevelopment.

ST-9.1 Incorporate sustainable building and neighborhood ratings or national model green building codes, including but not limited to those defined in <a href="Section 255.253(7">Section 255.253(7) of the Florida Statutes</a>, into local government codes region-wide.



**ST-9.2** Update lighting standards to reduce light pollution and promote energy conservation.



Recommendation

# Prioritize preservation of historic and archaeological resources

ST-10

Preserve and enhance the resilience of threatened historic and archaeological resources through the implementation of best practices to identify, evaluate and prioritize such sites.

### STRATEGIES

ST-10.1 Identify and map historic and archaeological resources at risk from climate change and continue to update these maps as more data become available and scientific projections are refined. Include the maps in local government comprehensive plans and/or regional planning documents to guide municipal and county

government climate adaptation planning efforts.



IMPLEMENTERS:

Local Governments, Regional Planning Councils

ST-10.2 Establish a ranking of at-risk regional, historic and archaeological resources based on a matrix of vulnerability, historical significance, scientific and economic value, and other criteria as determined by the appropriate historic preservation entities. Prioritize adaptive preservation and mitigation strategies to increase the resilience of resources against flooding and natural disasters.



IMPLEMENTERS:

Local Governments, Historic Preservation Entities, Arts and Cultural Organizations

ST-10.3 Develop adaptive sustainable preservation strategies, including existing best-practice models available from national and state preservation authorities that are flexible and regularly evaluated and updated, including in-situ and mitigation alternatives.



IMPLEMENTERS:

Local Governments, Historic Preservation Entities, Arts and Cultural Organizations



ST-10.4 Utilize available national and state emergency management funding to facilitate the implementation of recommended best practices. Establish local and regional incentives for the pre-disaster hardening of threatened resources.



Recommendation

# **Employ transit-oriented developments**

# **ST-11**

Employ transit-oriented developments and other planning approaches to promote higher-density development capable of supporting more robust transit.

### STRATEGIES

ST-11.1 Support effective planning and implementation of transit-oriented developments (TOD) at the local and regional levels — in coordination with the effective planning and provision of transit services and stations — to maximize ridership, reduce vehicle miles traveled and enhance economic development.



**ST-11.2** Prioritize transit and transit-supportive land use at the system, corridor and station levels, as well as the evaluation of adequate infrastructure such as water and sewer mains when planning for TOD.



**ST-11.3** Create and refine station area plans and develop policies to streamline approval processes involving TOD.



ST-11.4 Ensure the equitable distribution of the benefits of TOD and premium transit services (i.e., high-quality transit, either rail or bus, that reduces travel times, enhances regional connectivity and provides improved vehicles and transit amenities to attract customers), including through the retention or incorporation of affordable and workforce housing in TODs.



ST-11.5 Consider transit supportive regulations such as removing minimum parking requirements and establishing maximum parking standards for developments located proximate to transit.







# Support compact development patterns

# ST-12

Modify local land use plans and ordinances to require and support compact development patterns, creating more walkable and affordable communities. Align growth and infrastructure policies to support compact development.

### STRATEGIES

ST-12.1 Identify potential changes to local government future land use maps/comprehensive plans and other plans to require and support compact development, including TOD.



**ST-12.2** Adopt <u>form-based codes</u> with physical form, the design of buildings and the public realm, and an emphasis on mixed and evolving land uses as organizing principles.



Recommendation

# Preserve affordable housing accessible to essential services

ST-13

Advance equitable economic growth that integrates equity considerations, and increases and preserves affordable housing accessible to essential services in a manner that supports retention of current residents.

STRATEGIES

ST-13.1 Incentivize the development of affordable housing near transit hubs accessible to essential services, including jobs, education, health care, recreation, shopping, and in locations that are less vulnerable to the impacts of climate change. Preserve existing affordable housing where appropriate.



**ST-13.2** Promote the equitable provision of transportation improvements to serve frontline communities and provide important connections to employment, schools and community spaces.



ST-14

# **Employ Complete Streets and Vision Zero policies**

Prioritize the safety and comfort of pedestrians, cyclists and other active transportation users through Complete Streets and Vision Zero policies and programs.

### STRATEGIES

ST-14.1 Collaborate on the implementation of a system of Complete Streets that is context sensitive and safely serves the needs of transportation system users of all ages and abilities, including pedestrians, bicyclists, transit riders, motorists and freight handlers. Continue to support Complete Streets with policies, guidelines, funding programs and advancements in the design of transportation projects.



Regional Transportation Agencies

STATE/FEDERAL PARTNERS: **FDOT** 

ST-14.2 Catalyze a shift to non-motorized modes of transportation through adopting a goal of Vision Zero, which emphasizes the elimination of traffic-related fatalities and provides safe, equitable and healthy mobility for all. Employ a safe systems approach that aims to eliminate fatalities and serious injuries of transportation system users by addressing five interrelated elements: safe road users, safe vehicles, safe speeds, safe roads and post-crash care.

IMPLEMENTERS: Local Governments, Regional Transportation Agencies

STATE/FEDERAL PARTNERS: **FDOT** 

ST-14.3 Incorporate green infrastructure in transportation policy and project design. Where technically feasible, ensure projects include urban heat island and/or urban tree canopy considerations to cool cyclists, pedestrians and transit system users. Promote consistent incorporation through tools such as the Greenroads Rating System and the Federal Highway Administration Infrastructure Voluntary Evaluation Sustainability Tool.

IMPLEMENTERS: Local Governments, Regional Transportation Agencies

STATE/FEDERAL PARTNERS: **FDOT** 

ST-14.4 Require new development and redevelopment to be planned and designed to support and enhance walking, biking and transit use in areas with existing and planned multimodal corridors, connecting employment and other activity centers in the region through all steps in the planning and development review process.







ST-14.5 Provide adequate shade and environmental comfort for pedestrians and other street users through urban tree canopy and other street greening efforts. Create regulations, incentives and education to maintain and expand tree canopy, especially in areas where these resources are limited.





Recommendation

# Expand transit-connected bicycle and pedestrian facilities

ST-15

Expand, connect and complete networks of bicycle and pedestrian facilities, including those supporting access to transit.

### STRATEGIES

ST-15.1 Prioritize the implementation of planned networks of bicycle and pedestrian facilities that connect people to various destinations and provide recreational opportunities. Improve the overall coordination of local and regional agency planning and implementation efforts.



IMPLEMENTERS:

Local Governments, Regional Transportation Agencies, Regional Planning Councils

ST-15.2 Employ Complete Streets principles in the design of streets in a manner that places the highest priority on the safety, comfort and convenience of pedestrians, cyclists and other active transportation modes.

Use roadway design project checklists that include measures of pedestrian, bicycle and transit (e.g., bus bay) accommodations.



O IMPLEMENTERS:

Local Governments, Regional Transportation Agencies

**ST-15.3** Develop policies to increase designated bike parking facilities at office and retail developments.



Recommendation

Reduce emissions and increase resilience via transportation planning

ST-16

Ensure transportation planning and investments reduce GHG emissions and increase the transportation system's resilience to extreme weather and climate impacts.

ST-16.1 Continue to enhance and implement regionally coordinated multimodal transportation planning by metropolitan planning organizations, transit agencies and local governments. Include goals and objectives in the Southeast Florida Regional Transportation Plan and other transportation plans that support GHG emissions reduction and an increase in transportation system resilience. Incorporate climate and related performance metrics, such as reduced vehicle miles traveled (VMT) and increased use of non-auto modes in transportation plans and programs.



### IMPLEMENTERS:

Local Governments, Regional Planning Councils, Regional Transportation Agencies



STATE/FEDERAL PARTNERS:

**FDOT** 

ST-16.2 Ensure that airports and seaports set cumulative goals to reduce GHG emissions and implement strategies to meet these goals. Approaches include incorporating climate adaptation and mitigation strategies in master plans and capital expenditures, implementing Shore Power and educating and partnering with airport and seaport facility user groups/tenants on industry-best practices for reducing fuel consumption.



### IMPLEMENTERS:

Local Governments, Private Sector

ST-16.3 Prioritize investments in local, state and federal transportation infrastructure, programs and services that will reduce GHG emissions, increase resilience and align with transportation plan(s) goals and objectives. Evaluation considerations should include:



### IMPLEMENTERS:

 Reduce VMT and increase the use of non-auto transportation modes

- Enhance economic vitality, such as projects and service expansions along transit-oriented corridors and those that improve connections to major airports and seaports
- Increase the resilience of the transportation system, such as providing redundancy for an at-risk route or featuring designs to reduce risks of disruption



ST-16.4 Ensure transportation infrastructure investments are planned and designed considering increases in extreme weather and projected climate change impacts over their life cycle. Utilize data and tools identifying vulnerable and/or at-risk transportation infrastructure and test scenarios as a part of long-range transportation planning processes, such as the University of Florida's Sea Level Scenario Sketch Planning Tool.



ST-16.5 Secure adequate and sustainable funding for transportation facilities and services, including additional dedicated funding for transit operations and maintenance. Decrease reliance on revenue sources based on fuel consumption and increase reliance on funding sources such as sales surtaxes, value capture from development benefiting from transportation investments, mobility fees and public-private partnerships.



**ST-16.6** Participate and engage in efforts to enhance resiliency of the state transportation system and ensure coordination and alignment with local transportation plans.





Recommendation

### Increase the use of transit

# ST-17

Increase the use of transit as a transportation mode for the movement of people in the region.

STRATEGIES

ST-17.1 Identify and plan high-capacity transit corridors with dedicated rights of way to make transit an alternative to driving and better serve transit-dependent riders.



IMPLEMENTERS:





ST-17.2 Continue efforts, such as periodic comprehensive operational analyses, to maximize existing transit services. Increase the amenities and infrastructure vailable to transit riders, including shade, shelters, benches, lighting and bicycle racks, utilizing solar power where feasible. Increase access to route and real-time boarding information.



**ST-17.3** Coordinate regional transit fares and transfer data across transit services in the region to allow for a seamless rider experience.



IMPLEMENTERS:

Local Governments, Regional Transportation Agencies

ST-17.4 Improve connections among passenger rail and county transit services, municipal trolleys and community shuttle bus services, which may require a realignment of routes.



IMPLEMENTERS:

Local Governments, Regional Transportation Agencies

ST-17.5 Develop and implement equitable planning strategies to address the first and last mile of transit trips, which act as barriers for people who could potentially take transit, but whose starting point or final destination cannot be conveniently accessed from the nearest transit stop/station due to distance, terrain, street patterns, or safety issues (e.g., traffic or crime). Consider innovative partnerships with transportation network providers, ride-sharing providers, taxis, jitneys, bike-share, micromobility or through the use of autonomous vehicles.



IMPLEMENTERS:

Local Governments, Regional Transportation Agencies, Non-Profit Organizations, Community-Based Organizations

ST-17.6 Plan for and increase transit ridership by providing high-capacity transit services on targeted regional corridors and by supporting the transit system with transit-supportive land uses. Maximize access to these services by walking, biking or taking other transit services in the transit network and by promoting affordable and mixed-income housing in and near station areas.



IMPLEMENTERS:

Local Governments, Regional Transportation Agencies

**ST-17.7** Maintain or improve the quality of service by continuing to monitor and address safety and performance.



IMPLEMENTERS:

ST-18

# Maximize efficiency of the existing transportation system

Implement transportation system management and operations strategies to maximize the efficiency of the existing transportation system in a coordinated manner across local governments and agencies in the region.

STRATEGIES

### ST-18.1 Develop a toolbox of successful transportation efficiency strategies that can be replicated across the region. Examples of strategies include:

- Integrated corridor management
- · Use of roundabouts
- Real-time operation of the traffic signal system
- Traffic signal prioritization and queue jumps for transit
- Interstate ramp metering
- Freight signalization and optimization
- Emergency management coordination and public notification systems





ST-18.2 Collect and share information on implementation steps. costs, lessons learned and the effectiveness of strategies that reduce GHG emissions.



IMPLEMENTERS:

Local Governments, Regional Transportation Agencies

# Use transportation demand management strategies

# ST-19

Expand the use of transportation demand management (TDM) strategies and demonstration projects to reduce peak period and single-occupant vehicle travel.

STRATEGIES

ST-19.1 Include TDM strategies in local government and agency plans. Provide support for existing transportation management initiatives and transportation management associations.



IMPLEMENTERS:



ST-19.2 Work with municipal planning organizations, South Florida Commuter Services, South Florida Vanpool, transportation network companies and others to identify and pursue opportunities to increase use of carpools and vanpools, maximize use of available parking and promote remote work.



Regional Transportation Agencies, Private Sector

ST-19.3 Work with companies and strategic partners including academic institutions, municipalities and large employers to establish or expand car-, bike- and personal vehicle-sharing programs.



# OP IMPLEMENTERS:

Local Governments, Regional Transportation Agencies, Private Sector, Academic Institutions, **Economic Development** Organizations

ST-19.4 Encourage the use of employee benefits and programs that support transit, walking, biking and carpooling for work commutes (e.g., pre-tax benefits and emergency ride home programs).



### IMPLEMENTERS:

Local Governments, Regional Transportation Agencies, Private Sector

ST-19.5 Use education and engagement to increase participation in programs encouraging non-singleoccupant vehicle (SOV) work commutes (e.g., the South Florida Commuter Challenge) and explore the adoption of commute trip reduction ordinances.



### IMPLEMENTERS:

Local Governments, Regional Transportation Agencies

# Advance resilient and low-carbon freight transportation

ST-20

Advance resilience, maximize efficiency and increase the use of low-carbon transportation modes for the movement of freight in the region.

STRATEGIES

ST-20.1 Incorporate climate adaptation strategies and GHG emission inventories into seaport and airport master plans and county and/or regional freight plans. Plans should address the critical last mile to and from major seaports and airports in part by providing comprehensive plan land use designations, policies, and standards that protect the function of roadway segments connecting seaports and airports (hubs) to corridors (e.g., interstate highways).



### IMPLEMENTERS:





ST-20.2 Implement strategies designed to improve the efficiency of freight movement as part of the region's comprehensive intelligent transportation systems and transportation system management and operations programs. Strategies include implementing communications applications through a virtual freight network and advanced traveler information systems.



- **ST-20.3** Establish performance measures (e.g., for GHG emissions) for freight projects and initiatives and monitor performance.
- Local Governments,
  Regional Transportation
  Agencies
- **ST-20.4** Support the clustering of distribution facilities to promote intermodal centers and economic development.
- IMPLEMENTERS:
  Local Governments
- **ST-20.5** Explore how to optimize the use of existing rail corridors and consider new rail corridors to support increased use of rail for the movement of freight.
- Local Governments,
  Regional Transportation
  Agencies
- ST-20.6 Enhance approaches for the delivery of goods in urban or downtown areas in collaboration with the freight community, including strategies such as establishing designated routes, using smaller trucks and establishing loading and unloading zones and times.
- Local Governments,
  Regional Transportation
  Agencies, Private Sector
- ST-20.7 Monitor and encourage advances in technology that could improve efficiency and reduce GHG emissions from freight movement (e.g., platooning of connected and/or autonomous trucks and use of unmanned aerial vehicles for deliveries).



Recommendation

# Use evidence-based transportation planning

ST-21

Use evidence-based planning and decision making for transportation system investments and management.

ST-21.1 Collaborate on the collection and use of transportation-related data with an emphasis on enhancing currently available data or filling data gaps (e.g., on walking and biking trips). Collaborate on performance metrics for transportation facilities and services that are multimodal, address the linkage between transportation and land use, and reflect intergovernmental and interagency coordination.



### IMPLEMENTERS:

Local Governments, Regional Transportation Agencies

- **ST-21.2** Research how travel behaviors are influenced by:
  - Development patterns
  - Emerging technologies such as autonomous vehicles
  - Enhanced multimodal infrastructure and services



### IMPLEMENTERS:

Local Governments, Regional Transportation Agencies, Academic Institutions

ST-21.3 Explore and enhance the capabilities of the region's activity-based travel demand forecast model for long-range transportation planning in order to simulate trip making and mode choices, test policy alternatives and scenarios, and project GHG emissions.



### IMPLEMENTERS:

Local Governments, Regional Transportation Agencies

ST-21.4 Identify and build capacity in the use of additional tools for assessing travel demand from a multimodal perspective, including those used in conjunction with local government reviews of proposed land use changes and development or redevelopment projects.



### IMPLEMENTERS:

Local Governments, Regional Transportation Agencies

ST-21.5 Incorporate measures of accessibility to destinations using multiple modes of travel in the evaluation of land-use and transportation plans and programs. Educate transportation and land-use staff on the value of access-to-destinations measures. Access to destinations means that everyone can reach valued destinations such as jobs, school, health care institutions, recreational sites, etc. regardless of socioeconomic background, race, ethnicity, gender, physical ability etc.



### IMPLEMENTERS:





# Enable a fuel-efficient public vehicle fleet

STRATEGIES

# ST-22.1 Develop policies to establish infrastructure that complements transit-oriented corridors, including preferred and/or reduced parking fees for riders accessing transit facilities by electric or other renewable fuel vehicles. Identify funding sources for transit-oriented corridor infrastructure improvements.



IMPLEMENTERS:

Local Governments, Regional Transportation Agencies

**ST-22.2** Reduce GHG emissions by procuring renewable fuel and electric transit vehicles with the goal of achieving low/zero emissions for the transit fleet.



IMPLEMENTERS:

Local Governments, Regional Transportation Agencies, School Districts

**ST-22.3** Encourage government fleets to maximize miles per gallon (MPG) fuel efficiency for all non-specialty vehicle procurement.



IMPLEMENTERS:

Local Governments, Regional Transportation Agencies

ST-22.4 Develop a vehicle procurement process that ensures a timely transition of city- and county-owned vehicles to low/zero emissions. Use sources such as the Environmental Protection Agency's Green Vehicle Guide as a procurement guide and include the cost of carbon emissions in the life-cycle cost analysis process.



IMPLEMENTERS:

Local Governments, Regional Transportation Agencies

Recommendation

# Facilitate the public's EV transition

# ST-23

Facilitate the transition to electric vehicles by the public.

STRATEGIES

ST-23.1 Prioritize solar + battery storage charging infrastructure to maximize emissions-reduction benefits and improve the community's emergency preparedness and resilience for disaster recovery during power grid outages.



IMPLEMENTERS:

Local Governments, Electric Utilities

**ST-23.2** Develop solar carports and fast charging. Consider cogeneration as a second energy source.



ST-23.3 Identify and expand electric vehicle (EV) charging infrastructure, including supporting a regional framework for locating public EV charging stations, and expanding EV opportunities at multifamily buildings, prioritizing low-income and workforce housing, workplaces and commercial and retail centers.



ST-23.4 Require new properties to have Electric Vehicle Supply Equipment-ready electrical infrastructure and dedicate a minimum amount of parking spaces to EV parking.



**ST-23.5** Support regional efforts to establish a framework for locating and managing EV infrastructure.



**ST-23.6** Encourage the use of EVs for all new and evolving shared mobility modes including ride-hailing.



ST-23.7 Integrate consideration of electric vehicles into emergency management plans. Deploy EV infrastructure along evacuation routes and plan for EV support during broad power outages.



**ST-23.8** Address necessary electrical grid enhancements to support the transition to clean energy and electric vehicles.







## **WATER**

GOAL: Identify, develop and implement integrated water management strategies and infrastructure improvements concurrently with existing and enhanced water conservation and alternative water supply source efforts to mitigate the adverse effects of climate change, including sea level rise on water resources systems and operations.

- 9 Florida Demographic Estimating Conference, March 2021 and the University of Florida, Bureau of Economic and Business Research, Florida Population Studies, Volume 54, Bulletin 189, April 2021
- 10 The Lower East Coast Water Supply Plan includes Palm Beach, Broward, Miami-Dade and parts of Monroe, Collier and Hendry counties.
- 11 South Florida Water Management District's 2018 Lower East Coast Water Supply Plan Update.

Water is critical in preserving and enhancing the quality of life, future resilience and sustainability of Southeast Florida. Compounding effects of rising sea levels, changing rainfall patterns, increasing temperature and rising groundwater levels will increase the vulnerability of communities due to increasing flood periods, accelerating saltwater intrusion into freshwater aquifers, water shortages during droughts, and degradation of the ecological health of our environment. The economic viability of Southeast Florida, including real estate values, property insurability and the tourism industry depends on well-managed, sustainable and safe water resources. Between 2020 and 2040, the region's population is projected to increase by 15.8%, while the demand for water in the South Florida Water Management District's Lower East Coast Region<sup>10</sup> is projected to increase by 10.6%<sup>11</sup> over the same period. Ongoing efforts to protect drinking water supplies, prevent water pollution, restore and preserve the environment, and manage stormwater must be significantly accelerated and enhanced to account for the effects of current and future climate change.

The recommendations for regional action regarding water derive from four overarching principles. First, the South Florida Water Management District and the U.S. Army Corps of Engineers, which are the agencies responsible for the operation, maintenance and infrastructure that affects system performance of the Central and Southern Florida (C&SF) flood control system, should play a prominent role in water supply planning, flood protection, improvement of water quality and restoration using principles of integrated water management with an emphasis on climate change, in partnership with local governments and the private sector. Second, resilience against climate change requires consistency and urgency in the use of science and technology to support planning, management and investment decisions across all agencies and the region. Third, resilience planning must recognize that all water has value, and that the connectivity of water issues requires addressing spatial and temporal dimensions, ranging from local to regional scale, including inland to coastal to barrier island settings. Fourth, regional resilience strategies should be developed as a part of a planning and regulatory framework that considers future climate conditions, and upstream and downstream consequences, such as regional water quality and quantity implications, to avoid natural systems impacts and unintended effects on adjacent properties and communities.

## Practice integrated water resources management

## WS-1

Practice integrated water resources management and planning.

#### STRATEGIES

### WS-1.1

Convene forums to develop joint assessment and planning strategies involving local water utilities, National Pollution Discharge Elimination System (NPDES) permittees, wastewater service providers, water managers and partners to the Southeast Florida Regional Climate Change Compact for the coordination of:

- Stormwater use and disposal
- Rainfall-derived inflow and infiltration
- Traditional and alternative water supplies
- Wastewater disposal
- Water reuse
- Expansion of water conservation measures (e.g., maintaining adequate aquifer levels and minimizing the use of potable water for irrigation purposes)
- Amendments to applicable development codes and regulations



IMPLEMENTERS:

Local Governments, Water Utilities. SFWMD, Drainage and Water Control Districts

WS-1.2 Develop local integrated water management plans based on joint assessment and planning strategies.



MPLEMENTERS:

Local Governments. SFWMD, Drainage and Water Control Districts



STATE/FEDERAL PARTNERS:

FDEP, FDOT

## Foster innovative water management

Foster innovation, development and exchange of ideas for managing water.



Counties, Water Utilities. SFWMD, Southeast Florida Regional Climate Change Compact

WS-2.2 Provide forums and opportunities for innovation and exchange of ideas between water resource managers, policymakers, stakeholders, scientists and researchers in collaboration with the Compact, the South Florida Water Management District and local academic partners, which could include an annual water symposium.



IMPLEMENTERS:

SFWMD, Academic Institutions



STATE/FEDERAL PARTNERS:

FDEP, USACE, USGS

### Advance water resource management research

Foster scientific research for water resource management.

#### STRATEGIES

- WS-3.1 Foster and support collaborative scientific research and investigative work through academic institutions to improve water resource management. To advance collaboration, such efforts should leverage regional and local work products, including vulnerability assessments and relevant plans. Scientific research needs may include, but are not limited to:
  - Downscaling global climate models to represent precipitation and temperature patterns at the regional and local scale, and developing standardized precipitation scenarios for the region.
  - Identifying and targeting gaps in monitoring and data availability (e.g., light detection and ranging (LIDAR), environmental and water quality data, or data supporting regional climate indicators) to improve the quantification of the hydrologic system and its response to climate change (e.g., evapotranspiration, surface and groundwater levels, water quality, precipitation and local sea level).



OP IMPLEMENTERS:

Academic Institutions, Counties, **SFWMD** 



STATE/FEDERAL PARTNERS:

**FDFP** 

- Developing integrated risk-based, decisionsupport tools and processes for application in the analysis and selection of infrastructure design, water resource management, natural systems management, and hazard mitigation alternatives in response to climate change and increased flood risks. Tools should facilitate the evaluation of trade-offs and uncertainties, consider the economic costs of comparative planning scenarios, management decisions and infrastructure investments, and be designed to ensure equity.
- WS-3.2 Build partnerships, technology exchanges and funding opportunities with public, private, academic, domestic and international partners to bring additional experience and innovation to resilience planning, projects and decision support.



Local Governments, SFWMD, Academic Institutions, Private Sector



STATE/FEDERAL PARTNERS:

FDEP, EPA

Recommendation

### Coordinate regional investments in water management

WS-4

Coordinate innovative regional investments in water management technologies.

STRATEGIES

WS-4.1 Coordinate the implementation of innovative water management technologies and methodologies across multiple jurisdictions as a regional pilot for shared investments.



OP IMPLEMENTERS:

Local Governments, SFWMD



STATE/FEDERAL PARTNERS:

USACE, EPA

**WS-4.2** Share information about the results, costs and savings from water management technologies.



IMPLEMENTERS:

Local Governments, SFWMD



STATE/FEDERAL PARTNERS:

USACE

WS-4.3 Scale successful cross-jurisdictional technologies to reduce the potential for redundant investments and achieve economies-of-scale while fairly distributing costs and benefits across multiple project beneficiaries.



IMPLEMENTERS:

Local Governments, SFWMD



STATE/FEDERAL PARTNERS:

USACE



## Expand use of green infrastructure and net zero solutions

Expand the use of green infrastructure/nature-based and net zero solutions in water management.

#### STRATEGIES

WS-5.1 Develop and use maintainable green infrastructure including nature-based solutions and net zero greenhouse gas emission strategies for water supply, stormwater and wastewater management. Reuse/limit energy use to the amount produced on-site via renewable energy. Balance water availability and consumption.





Use consistent future conditions water management scenario planning

WS-6

Ensure consistency in water resource scenarios used for policy and planning consideration of future climate conditions.

#### STRATEGIES

WS-6.1 Ensure all water resource policy, planning and management decisions in the <u>Lower East Coast Water Supply Planning Area</u> are consistently aligned with:



- Regional climate scenarios for planning (e.g., longterm patterns of rainfall and evapotranspiration, storm surge, <u>design storm events</u>)
- Hydrologic models used in adaptation planning from local to regional scales







WS-6.2 Ensure all water resource policies consider regional water management issues, including flooding and water availability. For flooding, vulnerability assessments should reflect observed and predicted climate variability, including the frequency, duration and intensity of flooding from sea level rise, extreme tidal excursions, storm surge and extreme rainfall events. For water availability, examine the effects of climate change and sea level rise on water availability, and groundwater vulnerability to saltwater intrusion based on potential changes in precipitation and evapotranspiration patterns and associated extreme drought and flood events.





WS-6.3 Partner with the South Florida Water Management
District to integrate future climate conditions, sea level
rise scenarios, and potential impacts to water quality
and supply into the regional water management models
used to support the Lower East Coast Water Supply
Plan, and consumptive use permitting.



WS-6.4 Identify and advocate for rule changes that integrate future climate conditions and stormwater harvesting initiatives in permitting criteria at all levels, including average wet season groundwater elevations; Regionally Unified Sea Level Rise Projections; and intensity, duration and frequency curves.



Recommendation

## Assess climate impacts on water infrastructure



Assess the potential of climate impacts on water infrastructure.

STRATEGIES

WS-7.1 Using technically sound approaches, assess the potential for climate change impacts on each component of water infrastructure under different climate change scenarios. Develop adaptation strategies for affected systems, including infrastructure that may require replacement, reinforcement or relocation to ensure the long-term viability of the system.



OP IMPLEMENTERS:

Local Governments, Water Utilities, SFWMD WS-7.2 Coordinate among city and county government public works agencies, water utilities, drainage and water control districts, and other operators of water infrastructure to develop and maintain local and regional inventories of existing drainage and water control facilities, potable water supply wellfields, treatment and distribution systems, wastewater treatment and collection infrastructure, and septic

tanks and drain fields.



### Modernize water infrastructure development standards

## WS-8

Modernize infrastructure development standards in the region.

#### STRATEGIES

WS-8.1 Modernize planning, design standards and permitting for development and infrastructure improvements of drainage systems, surface water management systems, and finished floor elevations to reflect updates that integrate future climate conditions into groundwater

table maps, flood elevation maps and tidal elevations. Consider incremental adaptations to incorporate uncertainty in future climate conditions.



IMPLEMENTERS:

Local Governments, Water Utilities, Drainage and Water Control Districts, **SFWMD** 



STATE/FEDERAL PARTNERS:

**FDEP** 

## Ensure a resilient regional flood control system



Address the resilience of the regional flood control system.

#### STRATEGIES

WS-9.1 Advance coordination among the South Florida Water Management District and local government

staff to support the completion of a comprehensive ssessment by the U.S. Army Corps of Engineers of the Central and Southern Florida area and flood control system under potential climate conditions with associated recommendations.



IMPLEMENTERS:

Counties, SFWMD



STATE/FEDERAL PARTNERS: USACE



WS-9.2 Develop and implement resilience strategies to ensure existing levels of service are maintained or improved under future conditions through joint participation and delivery of Flood Protection Level of Service (FPLOS).



Recommendation

## Integrate surface and groundwater impacts on infrastructure

# **WS-10**

Integrate combined surface and groundwater impacts into the evaluation of at-risk infrastructure and the prioritization of adaptation improvements.

STRATEGIES

WS-10.1 Continue to utilize a combination of inundation maps, and integrated stormwater and groundwater models to identify areas and infrastructure at increased risk of flooding.





WS-10.2 Evaluate the potential impacts of changes in groundwater levels on wastewater and stormwater systems (including contaminated sites, septic systems, wastewater collection and conveyance and storage systems), with consideration of water quantity and quality. Develop appropriate public health metrics.





**WS-10.3** Use the results of groundwater and surface water impact analyses as the basis for site planning regulation, and to identify and prioritize adaptation needs and strategies.





Recommendation

## Increase resilient water infrastructure and water quality

WS-11

Implement strategies and capital projects to increase adaptive and resilient water infrastructure, and improve water quality.



Local Governments, SFWMD, Water Utilities



STATE/FEDERAL PARTNERS:

USACE, FDOT

WS-11.2 Identify, incorporate and prioritize preferred climate adaptation improvement projects for water supply, wastewater systems, stormwater management and flood protection as part of capital improvement plans. Advance new projects and include resilience as part of all infrastructure investments. Consider utilizing business cases to help diversify methods and projects.



IMPLEMENTERS:

Local Governments, SFWMD, Water Utilities



STATE/FEDERAL PARTNERS:

USACE

WS-11.3 Identify existing underperforming water infrastructure (e.g. coastal water control structures) and implement adaptation strategies, potentially using dynamicallyadaptive strategies that facilitate targeted investments, support managed performance, and achieve greater flexibility in system operations and future water resource management alternatives.



IMPLEMENTERS:

Local Governments, SFWMD, Water Utilities



STATE/FEDERAL PARTNERS:

USACE

WS-11.4 Mitigate additional inputs to the wastewater systems by encouraging greywater reuse systems in new developments.



IMPLEMENTERS:

Local Governments

WS-11.5 Increase capacity for greywater reuse at the municipal level and the use of treatment wetlands to manage additional wastewater.



IMPLEMENTERS:

Local Governments

### Phase out septic systems

Phase out septic systems where appropriate to protect public health and water quality.

STRATEGIES

WS-12.1 Conduct an assessment to identify septic systems that are vulnerable to failure, or pose a threat to public health or water quality due to current and future high groundwater levels.



IMPLEMENTERS:

Local Governments



STATE/FEDERAL PARTNERS:

FDEP, DOH



**WS-12.2** Develop funding mechanisms to help homeowners with the cost of properly maintaining existing septic tanks and septic-to-sewer conversion.



WS-12.3 Advocate for the strengthening of Rule 62-6, Florida
Administrative Code, "Standards for Onsite Sewage
Treatment and Disposal Systems" and Rule 62-330,
Florida Administrative Code, "Environmental Resource
Permitting Rules for Stormwater Design and Operation"
to increase water quality protections.



Recommendation

### Coordinate saltwater intrusion mapping

## WS-13

Coordinate saltwater intrusion mapping across Southeast Florida.

#### STRATEGIES

WS-13.1 Ensure consistency and active updates (at a minimum of every five years) in the methodology and schedule of regional saltwater intrusion mapping to improve information and management decisions for the protection of freshwater aquifers and potable water supplies.



IMPLEMENTERS:

**SFWMD** 



STATE/FEDERAL PARTNERS: USGS

WS-13.2 Evaluate the adequacy of monitoring networks in the near-term, and every five years thereafter, to identify necessary investments. Increase data sharing among Compact counties, water utilities and the agencies preparing the maps.



IMPLEMENTERS:

Counties, Water Utilities, SFWMD



STATE/FEDERAL PARTNERS: USGS

Recommendation

## Develop a database of resilient water projects

WS-14

Develop a spatial database of resilience projects for water infrastructure.

Develop a regionally coordinated, standardized spatial database and visualization platform inclusive of a data management strategy to aid peer learning and catalog local and regional water resilience projects, planning tools and infrastructure investments. Such a platform could be scaled in the future to include other infrastructure.



IMPLEMENTERS:

Counties, Water Utilities, Drainage and Water Control Districts, SFWMD

Recommendation

## Support the Comprehensive Everglades Restoration Plan (CERP)

**WS-15** 

Support the Comprehensive Everglades Restoration Plan (CERP).

#### STRATEGIES

**WS-15.1** Support the CERP and incorporation of future climate conditions into updates as fundamental to Everglades restoration.



WS-15.2 Contribute to the ongoing implementation of CERP and updates to implementation plans (such as the <a href="Integrated Delivery Schedule">Integrated Delivery Schedule</a>) through relevant working groups.



WS-15.3 Publicize the role of CERP as a regional climate resilience strategy, particularly as a way to increase freshwater flows to the Everglades system, which improves water quality, maximizes regional freshwater storage and aquifer recharge and creates the potential to abate saltwater intrusion.





Recommendation

**Expand surface water storage** 

**WS-16** 

Expand regional surface water storage.



Local Governments, **SFWMD** 



STATE/FEDERAL PARTNERS:

FDEP, FWC, FDACS

**WS-16.2** Develop regional and distributed surface water storage (e.g., C-51 reservoir and interconnected urban systems) to increase the potential for stormwater capture and reuse for water supply, aquifer recharge, flood management and environmental benefits.



IMPLEMENTERS:

Local Governments, **SFWMD** 

### Support private property adaptation



Expand information and engagement with property owners to support adaptation on private property to contend with increased flooding and higher groundwater.

STRATEGIES

WS-17.1

Integrate flood awareness and preparedness into communications strategies and provide information about flood zones, sea level rise and flood risks.



OP IMPLEMENTERS:

Local Governments, Non-Profit Organizations, Community-Based Organizations, Private Sector

WS-17.2

Encourage property owners to take action to mitigate flood risk and minimize damage through strategies, such as but not limited to education, grants, innovative financing and organizing bulk-purchasing co-ops.



IMPLEMENTERS:

Local Governments, Non-Profit Organizations, Community-Based Organizations, Private Sector

## **GLOSSARY OF TERMS**

Adaptation Action Areas (AAAs)	As defined by Florida Statute, an adaptation action area" or "adaptation area" means a designation in the coastal management element of a local government's comprehensive plan which identifies one or more areas that experience coastal flooding due to extreme high tides and storm surge, and that are vulnerable to the related impacts of rising sea levels for the purpose of prioritizing funding for infrastructure needs and adaptation planning.
Allied health care	Medical professionals who work to prevent, diagnose and treat diseases and illnesses. They also apply management and administration skills to support health care systems and apply scientific principles and evidence-based practices to assist patients.
Agrivoltaics	Agricultural production, such as crop production, livestock grazing and pollinator habitat that exists underneath solar panels and/or in between rows of solar panels, where co-location improves the performance of both the solar panels and agriculture production.
Carbon farming	The process of changing agricultural and land use practices to increase the amount of carbon stored or sequestered in the soil and vegetation and to reduce greenhouse gas emissions from livestock, soil or vegetation.
Central and Southern Florida (C&SF) Flood Control Study	The Central and Southern Florida Project is a multi-purpose project, first authorized by Congress in 1948, that provides flood control; water supply for municipal, industrial, and agricultural uses; prevention of saltwater intrusion; water supply for Everglades National Park and protection of fish and wildlife resources. The C&SF Study analyzes the current Central and Southern Florida Project, designed 72 years ago, to determine what infrastructure is at the highest risk of impact from a changing climate and address flood vulnerabilities, water supply needs and surge protection.
Climate resilience	The ability to anticipate, prepare for and respond to acute shocks, disruptions and hazardous events or longer-term, chronic stressors related to or exacerbated by climate change. Improving climate resilience involves assessing how climate change will create new, or alter current, climate-related risks, and taking steps to better cope with these risks. Climate resilience includes both adaptation and mitigation strategies.

Community Rating System (CRS)	A voluntary incentive program that recognizes and encourages community floodplain management practices that exceed the minimum requirements of the National Flood Insurance Program.
Comprehensive Everglades Restoration Plan (CERP)	The single largest restoration program underway in the South Florida ecosystem. The CERP, authorized by the Water Resources Development Act (WRDA) of 2000, is implemented by a federal-state partnership to restore, protect and preserve the region's water resources by addressing the quantity, quality, timing and distribution of water.
Complete streets	Streets designed and operated to enable safe use and to support mobility for II users, including people of all ages and abilities, regardless of whether they re traveling as drivers, pedestrians, bicyclists or public transportation riders.
Design storm event	A hypothetical storm event of a given frequency interval and duration used in analysis and design.
Energy burden	The percentage of gross household income spent on energy costs. Of all U.S. households, 25% face a high energy burden (i.e., pay more than 6% of income on energy bills) and 13% of U.S. households face a severe energy burden (i.e., pay more than 10% of income on energy).
Exposure-outcome association	An assessment that describes how the likelihood of an adverse health effect or outcome is related to an environmental hazard or exposure. In the context of climate change, the exposures of interest can be weather-related, like ambient temperature, precipitation and extreme weather events; or weather-mediated, like pollen levels or factors affecting the environmental presence of water-borne or vector-borne pathogens.
Flood Protection Level of Service (FPLOS)	A South Florida Water Management District program to identify and prioritize long-term infrastructure improvement needs and develop an implementation strategy to ensure that each basin can maintain its designated Flood Protection Level of Service technically and cost-effectively in response to population growth, land development, sea level rise and changing climate conditions.
Form-based codes	A way to regulate development that controls building form first and building use second, with the purpose of achieving a particular type of "place" or built environment based on a community vision.

#### Frontline communities

The term frontline communities/populations is used throughout this document to broadly describe those both highly exposed to climate risks and with fewer resources, capacity, safety nets or political power to respond to those risks. This includes, but is not limited to, those with low income or low wealth, people of color, older adults, the unhoused, immigrants, differently-abled people, youth, outdoor workers, non-English speakers and those with chronic health conditions.

#### Green infrastructure

Nature-based or ecological systems/features/areas that serve as living infrastructure and provide support with environmental challenges, such as flood attenuation and heat mitigation. Throughout this document, the term green infrastructure is used synonymously with nature-based solutions and encompasses blue infrastructure, or water elements (e.g. rivers, canals, ponds, wetlands, floodplains, etc.).

### Hybrid infrastructure

The integration of green infrastructure or nature-based systems/features/ areas with more traditional, man-made, "gray" infrastructure approaches (e.g. pipes, pumps, seawalls, etc.).

## Intelligent transportation systems (ITS)

The application of sensing, analysis, control and communications technologies to ground transportation in order to improve safety, mobility and efficiency. ITS includes a wide range of applications that process and share information to ease congestion, improve traffic management, minimize environmental impact and increase the benefits of transportation to commercial users and the public in general.

#### Inclusive financing

All individuals and businesses have access to useful and affordable financial products regardless of their personal net worth or company size.

## Integrated delivery schedule

A forward-looking snapshot of upcoming design and construction schedules and programmatic costs at a "top" line level for the South Florida Ecosystem Restoration Program. It is a tool that provides information to decision-makers — synchronizing program and project priorities with the State of Florida and achieving the Comprehensive Everglades Restoration Plan objectives at the earliest practicable time, consistent with annual funding updates and the interdependencies between project components.

## Integrated water management

An integrated and coordinated approach to managing water that looks holistically at the planning and management of land and water supply, wastewater and stormwater systems to maximize economic and social welfare in an equitable manner without compromising the sustainability of vital ecosystems and the environment.

#### Just transition

A principle, an inclusive process and a practice that ensures the benefits and potential costs of the transition towards a low-carbon, more resilient and sustainable economy are shared equitably. A just transition puts people at the center, minimizing the burdens decarbonization poses to those who work in or are dependent on carbon-intensive, extractive industries, and bolsters inclusive economic opportunities shared by all.

#### Last mile connections

This term describes the beginning or end of an individual trip made primarily by public transportation.

## Lower East Coast Water Supply Plan

A plan that presents population and water demand projections through 2040, a review of water supply issues and evaluations, and a list of water source options. It also examines local and regional water supply efforts completed since the 2013 plan update and describes water resource and water supply development projects from 2016 to 2040. The Lower East Coast Water Supply Plan Area covers all of Palm Beach, Broward and Miami-Dade counties, most of Monroe County, and portions of eastern Hendry and Collier counties.

## Low-to-moderate income (LMI)

Families and individuals whose annual incomes do not exceed 80% of the area median income as determined by the U.S. Department of Housing and Urban Development. This definition includes very low-, low- and moderate-income households.

#### Micromobility

Any small, low-speed, human- or electric-powered transportation device, including bicycles, scooters, electric-assist bicycles, electric scooters (e-scooters) and other small, lightweight, wheeled conveyances. Such devices are typically partially or fully motorized.

#### **Nature-based solutions**

Nature-based solutions or approaches are sustainable planning, design, environmental management and engineering practices that weave natural features or processes into the built environment to promote adaptation and resilience. Nature-based solutions offer significant monetary and non-monetary benefits and can come at a lower cost than traditional "gray" infrastructure. Co-benefits include economic growth, green jobs, increased property values and better public health. Throughout this document, we also use the term "green infrastructure" as synonymous with nature-based solutions.

#### Net zero

Cutting greenhouse gas emissions to as close to zero as possible, with any remaining emissions re-absorbed from the atmosphere by oceans and forests. It refers to a balance between greenhouse gas emissions produced and greenhouse gas emissions removed from the atmosphere.



Participatory budgeting	A citizen engagement process through which community members decide how to allocate a portion of a public budget.	
Photo-voicing	A participatory method, defined by its creators Wang and Burris (1997) as a "process by which people can identify, represent and enhance their community through a specific photographic technique." It uses images as a tool to deconstruct problems by posing meaningful questions in a community to find actionable solutions.	
Precision agriculture	The science of improving crop yields, reducing labor time and assisting management decisions related to fertilizer use and irrigation using high-technology sensors and analysis tools.	
Purchase of Development Rights (PDR) Programs	Voluntary programs to permanently preserve viable farmland through the acquisition of development rights while retaining private ownership and management.	
Renewable energy	Energy derived from natural processes (e.g. sunlight and wind) that are replenished at a higher rate than they are consumed. Solar, wind, geothermal, hydro and biomass are common sources of renewable energy.	
Resilience hubs	Community-serving facilities augmented to support residents, coordinate communication, distribute resources and reduce carbon pollution while enhancing quality of life. Hubs provide an opportunity to effectively work at the nexus of community resilience, emergency management, climate change mitigation and social equity. These facilities also provide opportunities for communities to become more self-determining, socially connected and successful before, during and after disruptions.	
Resilience standards	Standards developed in accordance with predicted future conditions scenarios intended to ensure that infrastructure meets the level of service standards for the expected design life.	
Salinity control structures	Structures that control saltwater intrusion along a surface-water channel and assist in controlling saltwater intrusion into shallow aquifers.	
Seepage barriers	Structures to control and mitigate the flow or seepage of water. Depending on the seepage barrier method employed, they are constructed using soil and bentonite, cement and bentonite, concrete, balanced stable cement grout or chemical grout.	

### Soft costs Costs that are not associated with the hardware components of solar energy systems, including design, siting, permitting, installation, interconnection and financing. They also include the sales, general, and administrative expenses solar companies incur for customer acquisition, workforce training and certification, supply chain and inventory control and operating overhead. Solar co-op A group of property owners who leverage their bulk-purchasing power to decrease the cost of going solar, while still signing individual contracts that ensure the correct system for their application. Transfer of A zoning technique used to permanently protect land with conservation development rights value (such as farmland, community open space, or other natural or cultural resources) by redirecting development that would otherwise occur on this land to an area planned to accommodate growth and development. Such programs financially compensate landowners for choosing not to develop some or all of their land. **Transportation demand** A combination of policies, programs, information, services and tools that work with the transportation infrastructure and operations to support the management use of sustainable modes for all trips, encouraging travelers to maximize the efficiency of a transportation system, and leading to improved mobility, reduced congestion and lower vehicle emissions. Vehicle-to-grid Technology that allows idle or parked electric vehicles (EVs) to act as distributed sources which can store or release energy at appropriate times, technology thus allowing the exchange of power between the network and the EV. This increases the total capacity of electricity generation and improves the

stability, reliability and efficiency of the network.

#### Vision zero

A strategy to eliminate all traffic fatalities and severe injuries, while increasing safe, healthy, equitable mobility for all.

## **LIST OF ACRONYMS**

AAA	Adaptation Action Area	FDEP	Florida Department of Environmental Protection
ALICE	Asset Limited, Income Constrained, Employed	FDOH	Florida Department of Health
BFE	Base Flood Elevation	FDOT	Florida Department of Transportation
BMPs	Best management practices	FFS	Florida Forest Service
CEDS	Comprehensive Economic	FPLOS	Flood Protection Level of Service
CERP	Development Strategy  Comprehensive Everglades	FWC	Florida Fish and Wildlife Conservation Commission
	Restoration Plan	NFIP	National Flood Insurance Program
CRS	Community Rating System	NOAA	National Oceanic and Atmospheric
C&SF	Central and Southern Florida Flood Control Study		Administration
DEO	Florida Department of Economic	OSHA	Occupational Health and Safety Administration
	Opportunity	PSC	Public Service Commission
EPA	Environmental Protection Agency	RCAP	Regional Climate Action Plan
EV	Electric vehicle	SFWMD	South Florida Water Management District
GHG	Greenhouse gas		
HHS	Health and Human Services	SLR	Sea level rise
IPCC FDACS	Intergovernmental Panel on	SOV	Single-occupancy vehicle
	Climate Change	SOVI	Social Vulnerability Index
	Florida Department of Agriculture and Consumer Services	TDM	Transportation demand management
TOD	Transit-oriented development	USGS	U.S. Geological Survey
USACE	U.S. Army Corps of Engineers	V2G	Vehicle to grid
USDA	U.S. Department of Agriculture	VMT	Vehicle miles traveled
USFS	U.S. Forest Service		



For more information, visit

https://southeastfloridaclimatecompact.org/recommendations/